

# **FUTURE COMPUTING 2024**

The Sixteenth International Conference on Future Computational Technologies and Applications

ISBN: 978-1-68558-160-2

April 14 - 18, 2024

Venice, Italy

# **FUTURE COMPUTING 2024 Editors**

Petre Dini, IARIA, USA/EU

# **FUTURE COMPUTING 2024**

# Forward

The Sisteenth International Conference on Future Computational Technologies and Applications (FUTURE COMPUTING 2024), held on April 14 – 18, 2024, continued a series of events targeting advanced computational paradigms and their applications. The target was to cover (i) the advanced research on computational techniques that apply the newest human-like decisions, and (ii) applications on various domains. The new development led to special computational facets on mechanism-oriented computing, large-scale computing and technology-oriented computing. They are largely expected to play an important role in cloud systems, on-demand services, autonomic systems, and pervasive applications and services.

Similar to the previous edition, this event attracted excellent contributions and active participation from all over the world. We were very pleased to receive top quality contributions.

We take here the opportunity to warmly thank all the members of the FUTURE COMPUTING 2024 technical program committee, as well as the numerous reviewers. The creation of such a high quality conference program would not have been possible without their involvement. We also kindly thank all the authors that dedicated much of their time and effort to contribute to FUTURE COMPUTING 2024.

Also, this event could not have been a reality without the support of many individuals, organizations and sponsors. We also gratefully thank the members of the FUTURE COMPUTING 2024 organizing committee for their help in handling the logistics and for their work that made this professional meeting a success.

We hope FUTURE COMPUTING 2024 was a successful international forum for the exchange of ideas and results between academia and industry and to promote further progress in the area of future computational technologies and applications. We also hope that Venice provided a pleasant environment during the conference and everyone saved some time to enjoy this beautiful city.

# FUTURE COMPUTING 2024 Steering Committee

Hiroyuki Sato, The University of Tokyo, Japan Sergio Ilarri, University of Zaragoza, Spain Jay Lofstead, Sandia National Laboratories, USA

# FUTURE COMPUTING 2024 Publicity Chair

José Miguel Jiménez, Universitat Politecnica de Valencia, Spain Sandra Viciano Tudela, Universitat Politecnica de Valencia, Spain

# **FUTURE COMPUTING 2024**

# Committee

## FUTURE COMPUTING 2024 Steering Committee

Hiroyuki Sato, The University of Tokyo, Japan Sergio Ilarri, University of Zaragoza, Spain Jay Lofstead, Sandia National Laboratories, USA

# FUTURE COMPUTING 2024 Publicity Chair

José Miguel Jiménez, Universitat Politecnica de Valencia, Spain Sandra Viciano Tudela, Universitat Politecnica de Valencia, Spain

## FUTURE COMPUTING 2024 Technical Program Committee

Andrew Adamatzky, University of the West of England, Bristol, UK Paramasiven Appavoo, University of Mauritius, Mauritius Ehsan Atoofian, Lakehead University, Canada Yadu Babuji, University of Chicago, USA Bernhard Bandow, GWDG, Göttingen, Germany Kaustav Basu, The Laboratory for Networked Existence (NetXT), USA Christos J. Bouras, University of Patras, Greece Massimiliano Caramia, University of Rome "Tor Vergata", Italy Ryan Chard, Argonne National Laboratory, USA Nan-Yow Chen, National Center for High-Performance Computing (NCHC), Taiwan Sunil Choenni, Ministry of Justice and Security / Rotterdam University of Applied Sciences, Netherlands Fabio D'Andreagiovanni, CNRS & UTC - Sorbonne, France Leandro Dias da Silva, Universidade Federal de Alagoas, Brazil Chantal Fuhrer, Université de la Réunion, France Hachiro Fujita, Tokyo Metropolitan University, Japan Félix J. García Clemente, University of Murcia, Spain Apostolos Gkamas, University of Ioannina, Greece Victor Govindaswamy, Concordia University - Chicago, USA Francesc Guim, Intel Corporation, Spain Tzung-Pei Hong, National University of Kaohsiung, Taiwan Wei-Chiang Hong, Asia Eastern University of Science and Technology, Taiwan Sergio Ilarri, University of Zaragoza, Spain Yuji Iwahori, Chubu University, Japan Yasushi Kambayashi, Nippon Institute of Technology, Japan Mehdi Kargar, Ted Rogers School of Management - Ryerson University, Toronto, Canada Michihiro Koibuchi, National Institute of Informatics, Japan Zbigniew Kokosinski, Cracow University of Technology, Poland

Carlos León-de-Mora, Universidad de Sevilla, Spain Christoph Lipps, German Research Center for Artificial Intelligence, Germany Jay Lofstead, Sandia National Laboratories, USA Giuseppe Mangioni, DIEEI - University of Catania, Italy Wail Mardini, Jordan University of Science and Technology, Jordan Anuja Meetoo-Appavoo, University of Mauritius, Mauritius Yassine Mekdad, Florida International University, USA Isabel Muench, German Federal Office for Information Security, Germany Anand Nayyar, Duy Tan University, Vietnam Sithembile Nkosi, Mangosuthu University of Technology / University of KwaZulu Natal, South Africa Kendall E. Nygard, North Dakota State University - Fargo, USA Carla Osthoff, National Laboratory for Scientific Computing, Brazil Fred Petry, Naval Research Laboratory, USA Wajid Rafique, Nanjing University, China Eric Renault, Télécom SudParis | Institut Polytechnique de Paris, France Hiroyuki Sato, The University of Tokyo, Japan Andrew Schumann, University of Information Technology and Management in Rzeszow, Poland Friedhelm Schwenker, Ulm University, Germany Xiaojun Shang, University of Texas at Arlington, USA Massimo Torquati, University of Pisa, Italy Carlos M. Travieso-González, University of Las Palmas de Gran Canaria, Spain Ndivhoniswani Aaron Tshidzumba, University of South Africa & North-West University, South Africa Eirini Eleni Tsiropoulou, University of New Mexico, USA Teng Wang, Oracle, USA Alex Wijesinha, Towson University, USA Hongji Yang, Leicester University, UK Aleš Zamuda, University of Maribor, Slovenia Claudio Zandron, University of Milano-Bicocca, Milan, Italy Minjia Zhang, Microsoft AI and Research, USA Albert Zomaya, University of Sydney, Australia

# **Copyright Information**

For your reference, this is the text governing the copyright release for material published by IARIA.

The copyright release is a transfer of publication rights, which allows IARIA and its partners to drive the dissemination of the published material. This allows IARIA to give articles increased visibility via distribution, inclusion in libraries, and arrangements for submission to indexes.

I, the undersigned, declare that the article is original, and that I represent the authors of this article in the copyright release matters. If this work has been done as work-for-hire, I have obtained all necessary clearances to execute a copyright release. I hereby irrevocably transfer exclusive copyright for this material to IARIA. I give IARIA permission or reproduce the work in any media format such as, but not limited to, print, digital, or electronic. I give IARIA permission to distribute the materials without restriction to any institutions or individuals. I give IARIA permission to submit the work for inclusion in article repositories as IARIA sees fit.

I, the undersigned, declare that to the best of my knowledge, the article is does not contain libelous or otherwise unlawful contents or invading the right of privacy or infringing on a proprietary right.

Following the copyright release, any circulated version of the article must bear the copyright notice and any header and footer information that IARIA applies to the published article.

IARIA grants royalty-free permission to the authors to disseminate the work, under the above provisions, for any academic, commercial, or industrial use. IARIA grants royalty-free permission to any individuals or institutions to make the article available electronically, online, or in print.

IARIA acknowledges that rights to any algorithm, process, procedure, apparatus, or articles of manufacture remain with the authors and their employers.

I, the undersigned, understand that IARIA will not be liable, in contract, tort (including, without limitation, negligence), pre-contract or other representations (other than fraudulent misrepresentations) or otherwise in connection with the publication of my work.

Exception to the above is made for work-for-hire performed while employed by the government. In that case, copyright to the material remains with the said government. The rightful owners (authors and government entity) grant unlimited and unrestricted permission to IARIA, IARIA's contractors, and IARIA's partners to further distribute the work.

# **Table of Contents**

Big-Data-Oriented Computing on a Mid-Size Data Center: the ADHOC Infrastructure Augusto Tortora, Massimo Brescia, Stefania Conte, Paolino Guida, Guido Russo, and Bernardino Spisso	1
The Triumvirate of an Adaptive Criteria Weighting Methodology, Isomorphic Comparator Similarity Measure, and Apropos High Dimensional Data Cluster Validation Index Measures for the Ascertainment of Bespoke Dynamic Fuzzy Lists <i>Steve Chan</i>	8

# Big-Data-Oriented Computing on a Mid-Size Data Center: the ADHOC Infrastructure

Augusto Tortora Department of Physics "E. Pancini" University of Naples "Federico II" Naples, Italy email: augusto.tortora@unina.it

Paolino Guida Naples section National Institute for Nuclear Physics Naples, Italy email: pguida@na.infn.it Massimo Brescia

Department of Physics "E. Pancini" University of Naples "Federico II" Naples, Italy email: massimo.brescia@unina.it

Guido Russo Department of Physics "E. Pancini" University of Naples "Federico II" Naples, Italy email: guido.russo@unina.it Stefania Conte Department of Physics "E. Pancini" University of Naples "Federico II" Naples, Italy email: stefania.conte@unina.it

Bernardino Spisso Naples section National Institute for Nuclear Physics Naples, Italy email: spisso@na.infn.it

Abstract—This work presents the implementation of a midsize Data Center devoted to Physics data analysis, realized in 2023-24 at the University of Naples, as the second upgrade to a previous Data Center built on 2007 during SCoPE project. Data Center had a first upgrade, during RECAS project, in 2014. After PNRR projects (STILES, CN1), the Data Center handles about 100 servers, 10.000 cores, 100 GPUs, 10 Pbytes of storage, and is used for big data analysis in astrophysics, high energy physics, material science and theoretical physics. The purpose of this work is to illustrate and demonstrate how it is possible to effectively and efficiently perform physical and astrophysical analyses in the mid-size Data Center, using Big Data, on unstructured datasets.

Keywords—Data Center; Scientific Computing; Big Data; GPUs.

### I. INTRODUCTION

Big-data analysis is becoming a common practice for many areas of research. So far, the handling of such data has been restricted to large Data Centers, however there is now a need for a larger distribution of data. This requirement comes from the request to have big data sets local to the Data Center, provided it is at least a mini- or mid-size Data Center.

The Physics University Department is organized in several research areas, and most of them have their own scientific data set to preserve and to analyze. In this paper we present the solutions adopted for the implementation of a mid-size Data Center, ready for big data analysis. In 2007, a previous Data Center was created from scratch (SCoPE project), and upgraded in 2014 (RECAS project [2]). Due the its nowadays obsolescence, a big transformation is underway, and it is here described.

The Data Center (Figure 1) is now operational, with 10 Pbytes of data, 80 servers with a total of 200 GPUs, about 15.000 cores, and is accommodating all different research needs of the Physics Department.

The main application area of the Data Center in the next 3 years will be in astrophysics, we named the center as Astrophysical Data HPC Operating Center (AD HOC).



Fig. 1. The Data Center at Dept. of Physics

The aim of this work is to demonstrate that for large unstructured datasets, it is possible to leverage a mid-size Data Center for astrophysical analyses. Section II outlines the requirements to achieve the set objectives; Section III presents the implementation of IT systems and Power and Cooling of the Data Center; Section IV showcases examples of applications in the field of astrophysics, and in Section V, conclusions and future developments are outlined.

#### **II. REQUIREMENTS**

The requirements for the Data Center come from the data types the users have to work with. A first class of users is the astrophysical scientists, which collects and analyzes images from ground based telescopes (ESO in Chile, GranTeCan at Canary Islands), space telescopes (e.g., Hubble, Web), and radio telescopes. These images are typically quite large, say 1 to 4 millions pixels each, and have to be processed with AI tools [6]. AI will recognize the various objects in the files, beside an image analysis packages can be used to compute physical properties, after proper calibration.

Another range of users is in the material properties physicists, who want -as an example- develop and test alternative jet fuels by introducing a state-of-the-art mathematical model that enables accurate estimations of the fuel consumption in jet engines [9]. These kind of computation requires the adoption of models with a lot of variables, generating thousands of tests which have to be stored and compared each other.

A third type of users is the high energy physicists. In a typical experiment (ATLAS at CERN, BelleII at KEK), the data analysis can be split in two steps: first, the sample of "interesting" events has to be selected; then, the relevant quantities can be compared to the theory by studying the overall features of the sample have to be extracted. The data sets are of the order of several dozen of Terabytes [8].

Most data sets, which were described above, must be processed primarily sequentially and are read from disk sequentially: images are read row by row, data acquired by sensors have to be processed in order of acquisition. This means that slow access disks can be used for storage with a good caching mechanism implemented. The data have to be moved rapidly, which means that high speed networking is mandatory. Eventually, data have to be processed in parallel, which means that we need a parallel file system. That part of the processing has to be done on GPUs, and/or exploiting the parallelism implemented with OpenMP.

These are the main requirements for implementation in the Physics Department Data Center. Among the requirements, the limits related to the budget available in Italian universities must also be considered.

#### **III. THE IMPLEMENTATION**

The requirements, as shown in the previous paragraph, had a significant impact on the implementation of the ADHOC Data Center. In this section, we will provide a description of the entire IT infrastructure (Computing, Network, and Storage), the Power and Cooling systems, the security criteria adopted for users and professionals, and the control room where the entire Data Center is monitored.

#### A. Storage

The storage capacity needed is achieved with 500 SATA disks, 22 TB each, and 100 NVMe disks, 7.5 TB each (raw capacity). This bulk disk capacity is organized in groups of 12 enclosures, with several of these groups connected to a single Fibre Channel Arbitrated Loop (FC-AL) controller. The NVME disks act as a caching area to speed up access. Two server every 2.5 PBytes act as a front-end for the users, each server is connected to the controller via FC-AL. The server itself is accessible via multiple networking options: 2x25 GbE, 2x100 GbE, 2x200 Infiniband. All the interfaces are duplicated towards different switches guaranteeing robustness and fail safe to the storage infrastructure. The file system is Lustre via Infiniband. In Figure 2 are shown the functional scheme of the described system (Figure 2a) and the real hardware involved in storage (Figure 2b).

#### B. Networking

The network in the Data Center is based on both Ethernet and Infiniband switches, interconnected as in Figure 3. This guarantees that no single point of failure exists in the network,

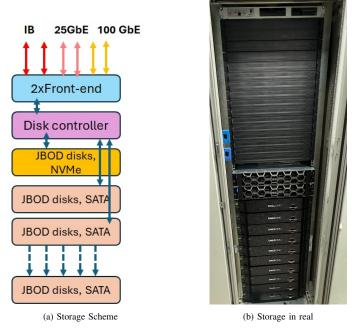


Fig. 2. Architecture of the storage subsystem (replicated each 2.5 PBytes)

indeed there is always a path from source to destination, even if a switch (or a board in the switch) fails. All apparatus are enterprise level with multiple power supplies. While the 25 GbE is used for user access, file transfer uses the 100 GbE network with an automatic fail-over from one to another. The InfiniBand is HDR, 200 GB/s is used mainly for OpenMP parallel jobs, and for the Lustre parallel file system.

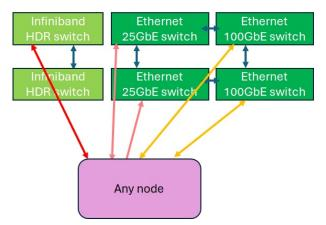


Fig. 3. Architecture of the network in the data center

The 25 GbE and 100 GbE networks act in parallel, and the 25 GbE network is also used as a backup network.

#### C. Computation

In the Data Center, there are two kind of nodes for computational tasks: HTC nodes with many cores (2x128 cores) and HPC nodes with a pair of nVidia GPUs. The HPC nodes are of two types: type A uses 2x84 cores, 3 Tbyte RAM, 2x H100 GPUs; type B uses 2x32 cores, 1 Tbyte of RAM each, 2x nVidia L40 GPUs. All type A nodes have 3 Tbyte of RAM each, as a specific request from most users, in particular theoretical physicists. The Figure 4 shows the three types of computational nodes in the Data Center.

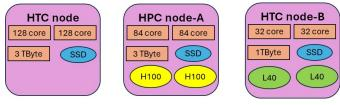


Fig. 4. The three types of computational nodes

A third type of computational node, HPC type C, was acquired and is used since 2022, and is based on a server with 0.77 Tbyte RAM and 4x nVidia V100 with nVlink interconnection. There are 32 nodes, for a total of 128 GPUs, with EDR 100 Gb/S Infiniband, which all together form a cluster for general purpose applications open also to students.

#### D. Security

All Data Centers are subject to potential hacker attack, and so is our. We have put in operation two firewalls, with strict access rules, using public IP addresses only for the User Interfaces servers. All accesses are logged, with disk space for 4 years of the operation before the circular buffer starts to be overwritten. Moreover, the physical access is strictly controlled via fingerprint and NFC smartcard, according to our ISO 9001 certification, again with a very long log history. Furthermore, 10 IP cameras are present with a NVR to check anomalous accesses.

#### E. Power and Cooling

Power and cooling issues are becoming very important in Data Centers, as they must ensure continuous up-time, with minimal interruptions, as well as reduced energy costs. The PUE (Power Usage Effectiveness) parameter is used to measure the energy efficiency of a Data Center. It is defined as the ratio between the total absorbed power (PT) and the power used by the IT equipment alone, and is therefore greater than one [7]. The lower it is, the better. Over the years, work has been done to reduce the PUE value, which in 2022 was 1.5, now reaches 1.3, which can still be reduced with further actions. Among the actions undertaken, one strategy is the adoption of free cooling systems, which is not very effective at the latitudes where the Data Center is located. Furthermore, it should be noted that new server hardware architectures allow the possibility of increasing the temperature of the water leaving the chillers. Another strategy to lower the PUE is the use of integrated monitoring systems, which collect the operating parameters of the Data Center services (IT, Power and Cooling, network) and allow optimal management of resources. As regards IT resources, the monitoring system takes into account the percentage of use of individual machines and the number of active processes. Energy data for IT systems is collected for each machine using Rittal's metered PSM (Power System

Module) devices, which transfer the data via CMC (Computer Multi Control) controllers in each rack. It should be noted that all the Data Center equipment is powered by two 420KW UPS groups located in the dedicated 1MW electrical transform room. The two UPS units perform two functions: i) stabilize the electrical supply to the IT infrastructure; ii) provide energy to infrastructures in the event of a power failure from the electricity grid.

Proprietary software is used to monitor the UPS (Figure 5 shows the parameter collected), while the consumption data is compared with that reported by the general monitoring system.



Fig. 5. The UPS Monitoring Interface

As regards cooling, the CMC units present in each Rack control and manage the water/air heat exchangers inside the Liquid Cooling Package (LCP shown in Figure 6) columns located on the sides of each cabinet. The thermal power of each column is 20KW, guaranteeing a maximum temperature of 30  $^{\circ}$ C inside the Rack under full load conditions.



Fig. 6. Liquid Cooling Package - LCP

Water is supplied to the LCPs at a temperature of 10°C from the cooling system, consisting of two circuits. The first circuit cools the water returning from the Data Center through 2 parallel Chillers, each with a thermal capacity of 400KW. Each Chiller contains 2 independent scroll compressors, enabling modular operation based on the thermal load to be met. The second circuit starts from the inertial tank, regulates water pressure through 4 pumps equipped with inverters, and sends the cold fluid to the LCPs. In Figure 7 is possible to see the realization of external cooling plant.



Fig. 7. Data Center Hydraulic Plant

The Chillers, pumps equipped with inverters, and sensors on the system send energy consumption data and notifications of any faults to the monitoring system, which is based on a commercial product (by Siemens, Figure 8). Another commercial product (RiZone by RITTAL, Figure 9) collects data from LCPs and PDU's in each rack, both systems are integrated with a custom interface based on LibreNMS. Figure 10 represents an example screen that extracts data from IT resources and power and cooling systems.

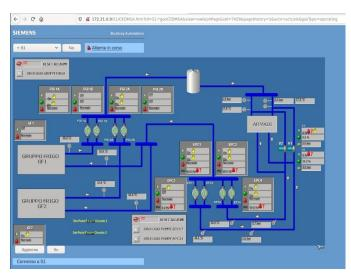


Fig. 8. The Siemens Monitoring for Pumps

#### F. The Control Room

The whole data Center is unattended, but operators work from a separate room, a Control Room (Figure 11) with a complete direct access to all resources. In this space expert operators perform training for young technicians and students of our University.

3 LCP [RLCPRack15]		Server-In	Fans	Rpm	Server-Out
Temperature Sensor	25 °C	26°C	401	840	26°C
Server-Out-Temperature	26 °C				
Water-In-Temperature	11 °C			830	
Water-Out-Temperature	13 °C			000	
Waterflow	0 l/min		AL.		
Cooling capacity	0.0 kW	24°C	-0-	830	26°C
Setpoint	25 °C				
Temperature Control	Automatic		404	820	
Fanspeed	1				
Control Valve	closed	25°C		920	28°C
Leakage	ок	25.0		920	20.0
				910	
Clear Refresh			0 l/min		13°C 11°C
	No	Alarm			

Fig. 9. The Rittal Monitoring for LCP's

shboards	Power and Cooling - POW groupw	Allerte (POW) (14)						Alert holory (POR)
3 35 14		water (how) (hot		-	U	*		
5 (01) 11	Current Line prester then limit	ple ibiscel-le	RECAS RACK 14		D	Timestomp	· Device	Q Search O SE * III *
022-04-21	Current GPS AVE preator then limit	powernet-recent2	RECAS - UPS		D	2022-08-30 27:03-3	UPS 8	Denise Danel Due to no 1019 response.
922-64-21	Current Line preater then limit	powerset-receiv6	REDAS RADK 4		D	2022-05-30 17:02:3	UPS A	Device Down Due to no 3059 response.
122-64-20	Current Line greater then limit	powernet-recent6	RECAS RACK 4		D	2022-08-20 26-36-3	975.0	Denice Dane/ Due to no 3099 response.
3:46:50 Posta <b>Electro</b>		stated proprietation with province			n II. (pelorina		13 photoscillo a taka	
CALCULATION OF COLUMN	init famili all mont in	II Induit province (14.04.04%) provinced	Standard planting (transmit)		Rvalab Referen	ity Nap (POW)	13 photoscillo a taka	
	init famili all mont in	II Induit province (14.04.04%) provinced	Standard planting (transmit)		Rvalab Referen	ito Map (POM)	13 photoscillo a taka	
a	init famili all mont in	II Induit province (14.04.04%) provinced	Standard planting (transmit)		Rvalab Referen	ito Map (POM)	13 photoscillo a taka	

Fig. 10. The Data Center Monitoring Screen



Fig. 11. The Data Center Control Room

#### **IV. EXAMPLES OF APPLICATIONS**

In this section, some of the applications of Big Data analytics taking place in the Physics Department's Data Center are showcased.

One of the astrophysical use cases foreseen to be supported by the Astrophysical Data HPC Operating Center (ADHOC) infrastructure is connected to the Italian participation to the V. Rubin telescope and its related LSST (Legacy Survey of Space and Time) data survey [1]. Rubin is an 8m class telescope characterized by a wide field of view and a high resolution, designed to carry out a survey of the so-called dynamic universe, mapping the entire sky visible in the southern hemisphere every few nights. This implies that approximately 20 TB of data will be collected each night. This poses extremely challenging aspects also from the technological point of view for the management and exploitation of the collected data. The camera will observe in six filters covering wavelengths from 320 to 1050 nm. The survey project foresees that about 90% of the observing time is dedicated to uniformly observe about 800 times 18000 deg2 of the sky (adding up on all 6 bands), during 10 years and will produce a co-added map up to magnitude 27.5 in r band. In Figure 12 is possible to see a 10-years map tiled over the entire southern sky by Rubin telescope and its related LSST.




Fig. 12. LSST 10-Year Map Tiled over the Entire Southern Sky

These data will result in a database (of about 300 Petabytes) that will include about 37 billion observations of 20 billion galaxies, 17 billion stars, 6 million solar system objects and will serve most of the primary science programs. The Italian participation is mostly based on the in-kind contribution program, consisting in a series of scientific contributions provided by our community and formally agreed with the project Board, which will return data rights for our scientists, making them able to exploit LSST data products in real time, i.e., without waiting for the data public releases. In particular, one of the most interesting data analysis contributed pipeline to Rubin-LSST community is the analysis of crowded stellar fields (Galactic Bulge, Globulars, Magellanic Clouds) through specific software tools like the PSF Daophot/Allframe suite. This software is extremely computing demanding and processing time consuming, requiring parallel computing paradigms as well as machine and deep learning methods aimed at characterizing stellar clusters and homogeneously deriving key parameters e.g., age, distance, reddening, metallicity, etc.) for globular and open clusters in the entire survey footprint. Another crucial example of astrophysical use case is the support to the national research for two of the most important astrophysical projects of the next decade, ELT and SKA. ELT [11] [4] is an optical/nearIR telescope with a 39m primary dish, the largest of its kind ever built or planned. ELT is being built by ESO, and will be located atop Cerro Armazones, a 3000m peak in the Chilean desert. ELT is designed to exploit the full power of Adaptive Optics that removes atmospheric disturbances so as to reach the full resolution obtainable from the mirror and becoming able to produce data 5 times

sharper and deeper than even JWST will do from space. The SKA Observatory (SKAO [12]) will comprise two radio interferometers. The low frequency antenna array (SKA-Low) will reside in Western Australia and the mid-frequency dish array (SKA-Mid) will be hosted in South Africa's Karoo region. SKA-Low will be made of 512 stations, each hosting 256 dual-polarized Log-Periodic antennas, distributed over an area of 65 km in diameter and operating over the 50-350 MHz range. SKA-Mid will comprise 197 dishes distributed over a region of 150 km in diameter, operating at frequencies from 350 MHz to 15 GHz, and will include the dishes of the precursor facility MeerKAT. Once completed, the SKA arrays will provide an order of magnitude improvement in sensitivity, one to two orders of magnitude increase in survey speed over the state of the art, as well as unprecedented image fidelity [5]. In Figure 13 there is an example of the main science drivers exploited by the SKA telescope.



Fig. 13. Main Science Drivers Exploited by the SKA Telescope

The computing and storage support offered by our infrastructure will achieve a synergy between these two projects, since multi-frequency, multi-messenger approach is now recognized as a pillar of modern astronomy. Obvious examples of data products which will be supported by our computing infrastructure are the resource demanding multi-wavelength approach to the study of the reionization epoch, of the galaxy-AGN co-evolution, of the nature of Dark Matter, of the birth of stars and planets and ultimately the search of habitable planets. In Figure 14 is shown an example of a resolved stellar populations in a representative sample of the Universe. The ELT will offer the exciting prospect of reconstructing the formation and evolution histories of a representative sample of galaxies in the nearby Universe by studying their resolved stellar populations [ESO - ELT Science].

There is the need for combined observations at all wavelengths, crucially including data from both radio and optical telescopes. In fact, with astronomy rapidly becoming a science of Big Data, our goal here is to make available the computing



Fig. 14. Resolved Stellar Populations in a Representative Sample of the Universe.[ESO - ELT Science]

facility and the analysis tools that are required to analyse data from ELT, SKA and other observatories, in synergy with the ESO archive and the SKA Regional Centres. A main objective will be to exploit Italian expertise for innovative data-mining techniques (generically referred to as Machine Learning) that have not yet become "standard tools" for data analysis. One example is the mentioned LSST (Figure 15) survey project, for which we proposed an accurate Point Spread Function (PSF) reduction, based on a customised version of Allframe code [10], of the most crowded areas in the sky (the Galactic Bulge and Plane, the Milky Way globular clusters, the Magellanic Clouds, a few massive dwarf spheroidals).



Fig. 15. A depiction of the completed LSST observatory. [LSST Project/NSF/AURA]

This kind of reduction is particularly demanding both on

computing time and hardware resources. With the proposed new version of Allframe a single master list of stars can be simultaneously measured on all the available images. This translates in a more accurate and fast photometry, since the positions of the centroids and the fluxes are cross-correlated among all the images. This is basically a different approach from the standard "forced-photometry" strategy, since in the latter case the stars of the input list are measured individually on the target images. This different data mining strategy requires a HPC based computing framework, where, in particular, powerful GPUs could be used to obtain the needed high level of parallelism to perform the simultaneous photometric reduction. The Allframe reduction needs a nonlinear minimization of (N x M x S) matrix, where N is the number of images, M the number of the input stars and S the size of the involved CCD images, and it creates 2 working copies for each input image. Our typical run consists of the parallel reduction of the available DECam mosaics, each of them being made of 61 CCDs. The mosaics (Figure 16) are reduced in about 15 hours, and this means that an individual  $2k \ge 4k$  (S = 8 Mpixel) CCD is reduced in about 15 minutes.




Fig. 16. An example of mosaic images with a zoom on NGC 1365. [DECam Interactive]

The typical number of stars is of the order M = 250k, while the number of images is N = 460. According to our experiments, a typical Allframe run with these numbers needs approximately 120 hours to be accomplished, and a single Allframe run needs approximately an allocated 1.5 GB RAM. The disk space used by the process is dominated by the disk space needed for the images, that is 460 x 3 images x 31MB = 42 GB. The final catalogues are of the order of 7MB for each CCD image, therefore 460 x 7MB = 3 GB for the whole set. The Rubin-LSST Camera is made of 189 4k x 4k CCDs and at the end of survey, Rubin-LSST will provide about 850 visits for each individual pointing. Therefore, we estimate that an Allframe run over 450 individual Rubin-LSST CCD images, requiring about 480 hours of a single core computing time, 3 GB of RAM, 85 GB of disk space for the input images and their working copies and 6 GB of disk space for the permanent data products. These numbers have to be multiplied by the 189 CCDs that make the Rubin-LSST Camera. This has to be considered the maximum size of the "final" Allframe run that would be parallelized.

#### V. CONCLUSION AND FUTURE WORK

We have described the realization of a computing center, mainly devoted to astrophysical applications, built up on a previous system, by replacing all energy-consuming devices with new powerful yet not-so-much expensive hardware. A simplified storage architecture with 10 Pbyte capacity, and an efficient cooling system, have been realized. The Data Center is operational, and a few applications have been illustrated.

In the future, our goals are to increase the computational power, and to maintain the Data Center operations with minimal downtime.

#### REFERENCES

- Ž. Ivezić et al., "LSST: From Science Drivers to Reference Design and Anticipated Data Products", The Astrophysical Journal, Vol. 873, No. 2, pp. 111-144, doi:10.3847/1538-4357/ab042c, Marc 2019.
- [2] G. Russo, G. B. Barone, G. Carlino, and G. Laccetti, The ReCaS Project Naples Infrastructure, in High Performance Scientific Computing Using Distributed Infrastructures", High Performance Scientific Computing Using Distributed Infrastructures: Results and Scientific Applications Derived from the Italian PON ReCaS Project, pp. 57-71, ISBN 978-981-4759-70-0, 2017.
- [3] G. Laccetti et al., High performance scientific computing using distributed infrastructures. Results and scientific applications derived from the italian PON ReCaS project, in High Performance Scientific Computing Using Distributed Infrastructures, World Scientific Publishing Co., ISBN 978-981-4759-70-0, 2017.
- [4] M. Kissler-Patig and M. Lyubenova, An Expanded View of the Universe, a high-level document outlining the E-ELT's science case, Edited by the E-ELT Project Scientist, Dec 2009, updated in 2011.
- [5] R. Braun, T. L. Bourke, J. A. Green, E. F. Keane, and J. Wagg, "Advancing Astrophysics with the Square Kilometre Array", Advancing Astrophysics with the Square Kilometre Array, Giardini Naxos, Sicily, Italy, June 8-13, 2014, vol. 215, p. 174-182, published in 2015.
- [6] D. Baron, "Machine learning in astronomy: A practical overview", arXiv preprint arXiv:1904.07248, 2019.
- [7] M. Sharma, K. Arunachalam, D. Sharma, "Analyzing the data center efficiency by using PUE to make data centers more energy efficient by reducing the electrical consumption and exploring new strategies", Procedia Computer Science, vol. 48, pp. 142-148, 2015.
- [8] R. Jones, D. Barberis, "The ATLAS computing model", Journal of Physics: Conference Series, Vol.119, No.7, p. 072020, IOP Publishing, 2008.
- [9] V. Singh and S. K. Sharma, "Fuel consumption optimization in air transport: a review, classification, critique, simple meta-analysis, and future research implications" European Transport Research Review, vol. 7, no. 2, pp. 1-24, 2015.
- [10] P. B. Stetson, "The Center of the Core-Cusp Globular Cluster M15: CFHT and HST Observations, ALLFRAME Reductions", Publications of the Astronomical Society of the Pacific, Volume 106, p. 250, doi:10.1086/133378, 1994.
- [11] European Southern Observatory (ESO)- The Extremely Large Telescope (ELT). [Online]. Available at: https://elt.eso.org
- [12] Explore SKA Observatory. [Online]. Available at: www.skatelescope.org

# The Triumvirate of an Adaptive Criteria Weighting Methodology, Isomorphic Comparator Similarity Measure, and Apropos High Dimensional Data Cluster Validation Index Measures for the Ascertainment of Bespoke Dynamic Fuzzy Lists

# Steve Chan VTIRL, VT/I-PAC Orlando, USA Email: stevec@i-pac.tech

Abstract-Dynamic Real World Systems (RWS) must contend with the temporal dimension relating to the membership function and the associated RWS phenomenon of uncertainty. This problem is particularly interesting because it currently constitutes an impediment to robust Information Fusion (IF). There is a need for a more capable mechanism, pertaining to the aforementioned, for IF, forecasting, and decision-making, and central to this is the Dynamic Fuzzy List (DFL). Historically, a variety of foundational theories and works have been considered, but ascertaining the extent of affinity, within an acceptable performance time frame, has been an ongoing challenge within High Dimensional Data (HDD). This paper explored a prospective HDD-centric triumvirate amalgam consisting of: (1) an Adaptive Criteria Weighting Methodology (ACWM) to derive entropy weights, (2) an Isomorphic Comparator Similarity Measure (ICSM) to gauge similitude, via the discernment of Very Small/Non-Obvious (VSNO) clusters in HDD, and (3) apropos HDD-centric Cluster Validity Index (CVI) Measures (HCM) that are data uncertaintycentric to address the discussed need. The main output of this paper is that of an ACWM-ICSM-HCM triumvirate approach, as a contribution to the DFL challenge — and the overarching complex problem of risk-prediction-decision in advanced Artificial Intelligence (AI)/Machine Learning (ML) systems by addressing a thematic that is crucial for IF in dynamic RWS and well warrants further investigation.

Keywords-Computational Intelligence Strategies; Future Computational Technologies; Artificial Intelligence; High Dimensional Data; Isomorphic Comparator; Information Fusion; Dynamic Systems; Dynamic Fuzzy List.

### I. INTRODUCTION

There is an emergent type of dynamic fuzzy set that is being looked to by certain organizations. It is, in essence, a Dynamic Fuzzy List (DFL), wherein membership is not necessarily fixed or certain and may fluctuate temporally. Hence, it has characteristics of Zadeh's Type-2 Fuzzy Set (T2FS), wherein membership is both uncertain and fluid, as well as that of Yang & Hinde's Rough (R)-Fuzzy Set (RFS), wherein the membership value of the prototypical constituent element of the upper bounds "has an affinity, but not necessarily absolute inclusion" [1]; it also has characteristics drawn from other foundational facets, which will be discussed in Section III, but suffice it to say, deriving such a DFL is a non-trivial matter. For example, candidacy for the DFL can be predicated upon a variety of considerations, such as criteria weighting, a particular snapshot in time, and/or the discernment of related entities (which could affect the membership candidacy). Each of these constitutes a considerable challenge. For example, first, Keshavarz-Ghorabaee notes that the determination of criteria weights "is one of the most critical and complicated processes" [2]. Second, as the criteria for membership may fluctuate with time and the desire for membership is uncertain and fluid, the paradigm at a particular instance in time (with its myriad of parameters) should be compared against known isomorphic paradigms for Quality Assurance/Quality Control (QA/QC) purposes. An Isomorphic Comparator Similarity Measure (ICSM) is needed to gauge the similarity of the paradigm with prior instances. Yet, the resultant of the ICSM may not even be needed if a Lower Ambiguity, Higher Uncertainty (LAHU) and Higher Ambiguity, Lower Uncertainty (HALU) Module (LHM) determines that it will not seek further resultants. More on this will be presented in Section III. Third, the recognition of affinity (e.g., temporally fluctuating dottedline relationships) is particularly challenging, as even the seemingly simplistic task of mapping the entities associated with a large company can be complex, as it is difficult to extent ascertain the of affinity (or even control/subordination) one entity might have with/over/under another (e.g., as pertinent case studies, the described paradigm is reflected in the notions of "keiretsu," "chaebol," "giyejituan," etc.). In numerous cases, certain unknown entities have been the "point of the spear" for technological initiatives and/or operational programs/functional roles. Interesting historical case studies include Atari, Inc.'s obfuscated subsidiary Kee Games (thought to be a competitor) [3] and Aisin Seiki (an obscured single-source supplier of a brake-related part for the Toyota Group, which includes Toyota Motor), which experienced a fire at one of its plants that could have impacted/stopped operations at Toyota for weeks; however, the full might of the Toyota Group keiretsu was illuminated as subsidiaries, suppliers/contractors, and affililates engaged in helping produce the brake-related part (e.g., a sewing machine manufacturer, within the keiretsu, shifted its production line to start making the brake-related part) [4]. Accordingly, the identification of entities with an affinity (e.g., under a keiretsu) is challenging to say the least.

Restated in relationship/network science terms, these difficult to discern, but pertinent sparse clusters, particularly for the study space of this paper, can be deemed to be Very Small/Non-Obvious (VSNO); furthermore, these VSNO need to be detected within High Dimensional Data (HDD), wherein the number of features, f, are approximately equal to or greater than the number of observations, o. This HDD VSNO Discernment challenge is referred to as HVD.

Discernment engines have been among the most coveted technological goals within ecosystems that span multidomains. Computer vision, communications, and other arenas have long sought Artificial Intelligence (AI)-centric Software-Defined approaches for high-resolution, multiresolution image and signal analyses, among other purposes [5]. Yet, noise and vagaries, among other factors, have plagued a number of efforts. Recently, AI implementers have increasingly explored DFL as a potential means to capture and embody the vagueness of a paradigm [6]; this is crucial for the ICSM. Traditionally, high-precision Numerical Methods (NM) were utilized to contend with emulating/modeling complex Real World Systems (RWS); however, there has existed a gap in contending with and the RWS paradigm/phenomenon capturing of vagueness/fuzziness; the available/involved NM as well as the associated computational cost to bridge this gap have struggled with being robust/feasible enough to satisfy the challenge. The literature delineates various surrogate/proxy approaches that endeavor to enhance the performance for the involved AI//ML-based RWS (e.g., by reducing the training time) [7]. Other approaches have involved accelerations via a SOT while yet others have focused upon preserving the multi-scale structure of the involved matrices via the involved SOT [8]. Regardless of the approach, CVI affirmation is a key step in the overall process and is instrumental in the choice(s) for the involved clustering algorithm(s)/heuristic(s); these decisions directly impact the computational performance for the involved RWS-at-large.

The aspects discussed within this paper are presented in Table I (with utilized acronyms), via five parts: (1) the overarching objectives (e.g., targets, actions), (2) the functional requirements, (3) the constraints (e.g., functional, selection bias, temporal), (4) some specific boundaries, and (5) the requisite components (e.g., the triumvirate constituents, which each constitute a separate system). In this way, by Section IV (Discussion, Conclusion, & Future Work), it can be evaluated whether the proposed triumvirate approach suffices in addressing the overarching objectives.

 
 TABLE I.
 CONSIDERED ASPECTS OF THE TRIUMVIRATE AMALGAM (WITH UTILIZED ACRONYMS)

L	. Overarching Objectives (e.g., targets, actions)
	Decision Support & Decision-Making
•	Optimal Decision Engineering Pathway (DEP) amidst
	≻Uncompressed Decision Cycles (UDC)
	≻Compressed Decision Cycles (CDC)
•	Multi-Criteria Decision Making (MCDM) with constituent
	≻Multi-Attribute Decision Making (MADM)

➤Multi-Objective Decision Making (MODM)
which should be considered via Mathematical Programming Methods
(MPM), Artificial Intelligence (AI)/Machine Learning (ML), and
Integrated Approaches (IA)
Quality Assurance/Quality Control (QA/QC)
II. Functional Requirements
Aspects Needed
Dynamic Fuzzy List (DFL) represented by
Numerical Methods (NM) for
Real World Systems (RWS)
• HDD VSNO Discernment (HVD) in
High Dimensional Data (HDD) for
Very Small/Non-Obvious (VSNO)
wherein the requirements above are dictated by a
<ul> <li>LAHU/HALU Module (LHM), which is comprised of</li> </ul>
≻Lower Ambiguity, Higher Uncertainty (LAHU)
➤Higher Ambiguity, Lower Uncertainty (HALU) considerations
III. Constraints (e.g., functional, bias, temporal)
Implementation Considerations
Relationship Membership Stream (RMS)
≻Probability [& Statistics] Systems Theory (PST)
<ul> <li>➤ Fuzzy Systems Theory (FST)</li> </ul>
□Type-2 Fuzzy Set (T2FS), as contrasted to Type-1 Fuzzy Set
(T1FS)
-Footprint of Uncertainty (FOU)
Spherical Fuzzy Sets (SFS)
≻Rough Set (RS)
≻Rough (R)-Fuzzy Set (RFS)
≻Grey Systems Theory (GST)
AI/ML Metaheuristic Limitations
► Particle Swarm Optimization (PSO)
∽Constriction Factor (CF)
► Robust Convex Relaxation (RCR)
Long Short-Term Memory (LSTM)
Deep Convolutional Neural Network (DCNN)
□CF-PSO-RCR-LSTM-DCNN (CPRLD)
≻ Sequence of Transformations (SOT)
Nonnegative Matrix Factorization (NMF)
∽Gaussian Composite Model (GCM)
Multiresolution Matrix Factorization (MMF)
Corresponding WT (CORWT)
Enhanced CORWT (ECORWT)
► Wavelet Transform (WT) which include
-Discrete WT (DWT)
-Stationary Wavelet Transform (SWT)
-Continuous Wavelet Transform (CWT), whose implementation
can include
CWT PyWavelet Schema (CPS)
• Explainable AI (XAI)
≻Criteria Weighting Systems (CWS), which might utilize
Subjective Methods (SMs)
Cobjective Methods (OMs)
which might include MADM/MODM SM/OM (MMSO), such as
Point Allocation (PA)
► Analytic Hierarchy Process (AHP)
CRiteria Importance through Intercriteria Correlation (CRITIC)
► Technique of Order Preference by Similarity to an Ideal Solution
(TOPSIS)
-Multi-Objective Optimization by a Ratio Analysis plus the Full
Multiplicative Form (MULTIMOORA)
while other HDD-oriented sub-space approaches include
Clustering in QUEst (CLIQUE) <sup>1</sup>
► Merging Adaptive Finite Intervals And (MAFIA)
► Adaptive CWS (ACWS), which underpins the ACWM
• Overall TFCP, which is comprised of
≻ Transparency (TY)
1 / ( /

<ul> <li>Flexibility (F)</li> <li>Consistency (C)</li> <li>Performance (P)</li> <li>IV. Specific Boundaries</li> <li>Cluster Validity Index (CVI), which can be grouped as</li> <li>External Measures (EMs), such as <ul> <li>F-Measure (FM)</li> <li>Normalized Mutual Information (NMI)</li> </ul> </li> <li>Internal Measures (IMs), such as <ul> <li>Calinski-Harabasz (CH)</li> <li>Davies-Boulding (DB)</li> <li>Ball-Hall (BH)</li> <li>Pakhira-Bandyopadhyay-Maulik (PBM)</li> <li>Trace(W) (TW)</li> <li>Point-Biserial (PB)</li> </ul> </li> <li>Relative Measures (RMs), which can be construed to be IMs, such as <ul> <li>Dunn-Index (DI)</li> <li>Maulik-Bandyopadhyay (MB)</li> <li>McClain-Rao (MR)</li> <li>These can also be grouped as</li> <li>Difference-like Criteria (DLC)</li> <li>Optimization-like Criteria (OLC)</li> </ul> </li> <li>V. Requisite Components (e.g., the triumvirate constituents, which each constitute a separate system)</li> </ul>	<b></b>	
<ul> <li>➤ Performance (P)</li> <li>IV. Specific Boundaries</li> <li>Cluster Validity Index (CVI), which can be grouped as</li> <li>➤ External Measures (EMs), such as         <ul> <li>~ F-Measure (FM)</li> <li>~ Normalized Mutual Information (NMI)</li> </ul> </li> <li>➤ Internal Measures (IMs), such as             <ul> <li>~ Calinski-Harabasz (CH)</li> <li>~ Davies-Boulding (DB)</li> <li>~ Ball-Hall (BH)</li> <li>~ Pakhira-Bandyopadhyay-Maulik (PBM)</li> <li>~ Trace(W) (TW)</li> <li>~ Point-Biserial (PB)</li> </ul> </li> <li>➤ Relative Measures (RMs), which can be construed to be IMs, such as             <ul> <li>~ Dunn-Index (DI)</li> <li>~ Maulik-Bandyopadhyay (MB)</li> <li>~ McClain-Rao (MR)</li> <li>These can also be grouped as</li> <li>~ Difference-like Criteria (DLC)</li> <li>~ Optimization-like Criteria (OLC)</li> </ul> </li> <li>V. Requisite Components (e.g., the triumvirate constituents, which each constitute a separate system)</li> </ul>	≻Flexibility (F)	
IV. Specific Boundaries • Cluster Validity Index (CVI), which can be grouped as > External Measures (EMs), such as -F-Measure (FM) -Normalized Mutual Information (NMI) > Internal Measures (IMs), such as - Calinski-Harabasz (CH) - Davies-Boulding (DB) - Ball-Hall (BH) - Pakhira-Bandyopadhyay-Maulik (PBM) - Trace(W) (TW) - Point-Biserial (PB) > Relative Measures (RMs), which can be construed to be IMs, such as - Dunn-Index (DI) - Maulik-Bandyopadhyay (MB) - McClain-Rao (MR) These can also be grouped as - Difference-like Criteria (DLC) - Optimization-like Criteria (OLC) V. Requisite Components (e.g., the triumvirate constituents, which each constitue a separate system)	≻Consistency (C)	
<ul> <li>Cluster Validity Index (CVI), which can be grouped as</li> <li>External Measures (EMs), such as <ul> <li>F-Measure (FM)</li> <li>Normalized Mutual Information (NMI)</li> </ul> </li> <li>Internal Measures (IMs), such as <ul> <li>Calinski-Harabasz (CH)</li> <li>Davies-Boulding (DB)</li> <li>Ball-Hall (BH)</li> <li>Pakhira-Bandyopadhyay-Maulik (PBM)</li> <li>Trace(W) (TW)</li> <li>Point-Biserial (PB)</li> </ul> </li> <li>Relative Measures (RMs), which can be construed to be IMs, such as <ul> <li>Dunn-Index (DI)</li> <li>Maulik-Bandyopadhyay (MB)</li> <li>McClain-Rao (MR)</li> <li>These can also be grouped as</li> <li>Difference-like Criteria (DLC)</li> <li>Optimization-like Criteria (OLC)</li> </ul> </li> <li>V. Requisite Components (e.g., the triumvirate constituents, which each constitute a separate system)</li> </ul>	> Performance (P)	
<ul> <li>External Measures (EMs), such as         <ul> <li>F-Measure (FM)</li> <li>Normalized Mutual Information (NMI)</li> </ul> </li> <li>Internal Measures (IMs), such as             <ul> <li>Calinski-Harabasz (CH)</li> <li>Davies-Boulding (DB)</li> <li>Ball-Hall (BH)</li> <li>Pakhira-Bandyopadhyay-Maulik (PBM)</li> <li>Trace(W) (TW)</li> <li>Point-Biserial (PB)</li> </ul> </li> <li>Relative Measures (RMs), which can be construed to be IMs, such as         <ul> <li>Dunn-Index (DI)</li> <li>Maulik-Bandyopadhyay (MB)</li> <li>McClain-Rao (MR)</li> <li>These can also be grouped as                 <ul> <li>Difference-like Criteria (DLC)</li> <li>Optimization-like Criteria (OLC)</li> </ul> </li> </ul> </li> <li>V. Requisite Components (e.g., the triumvirate constituents, which each constitute a separate system)</li> </ul>	IV. Specific Boundaries	
<ul> <li>F-Measure (FM)</li> <li>Normalized Mutual Information (NMI)</li> <li>➤ Internal Measures (IMs), such as</li> <li>Calinski-Harabasz (CH)</li> <li>Davies-Boulding (DB)</li> <li>Ball-Hall (BH)</li> <li>Pakhira-Bandyopadhyay-Maulik (PBM)</li> <li>Trace(W) (TW)</li> <li>Point-Biserial (PB)</li> <li>&gt; Relative Measures (RMs), which can be construed to be IMs, such as</li> <li>Dunn-Index (DI)</li> <li>Maulik-Bandyopadhyay (MB)</li> <li>McClain-Rao (MR)</li> <li>These can also be grouped as</li> <li>Difference-like Criteria (DLC)</li> <li>Optimization-like Criteria (OLC)</li> <li>V. Requisite Components (e.g., the triumvirate constituents, which each constitute a separate system)</li> </ul>	Cluster Validity Index (CVI), which can be grouped as	
<ul> <li>Normalized Mutual Information (NMI)</li> <li>➤ Internal Measures (IMs), such as         <ul> <li>Calinski-Harabasz (CH)</li> <li>Davies-Boulding (DB)</li> <li>Ball-Hall (BH)</li> <li>Pakhira-Bandyopadhyay-Maulik (PBM)</li> <li>Trace(W) (TW)</li> <li>Point-Biserial (PB)</li> </ul> </li> <li>&gt; Relative Measures (RMs), which can be construed to be IMs, such as         <ul> <li>Dunn-Index (DI)</li> <li>Maulik-Bandyopadhyay (MB)</li> <li>McClain-Rao (MR)</li> <li>These can also be grouped as</li> <li>Difference-like Criteria (DLC)</li> <li>Optimization-like Criteria (OLC)</li> </ul> </li> <li>V. Requisite Components (e.g., the triumvirate constituents, which each constitute a separate system)</li> </ul>	≻External Measures (EMs), such as	
<ul> <li>Internal Measures (IMs), such as         <ul> <li>Calinski-Harabasz (CH)</li> <li>Davies-Boulding (DB)</li> <li>Ball-Hall (BH)</li> <li>Pakhira-Bandyopadhyay-Maulik (PBM)</li> <li>Trace(W) (TW)</li> <li>Point-Biserial (PB)</li> </ul> </li> <li>Relative Measures (RMs), which can be construed to be IMs, such as         <ul> <li>Dunn-Index (DI)</li> <li>Maulik-Bandyopadhyay (MB)</li> <li>McClain-Rao (MR)</li> <li>These can also be grouped as</li> <li>Difference-like Criteria (DLC)</li> <li>Optimization-like Criteria (OLC)</li> </ul> </li> <li>V. Requisite Components (e.g., the triumvirate constituents, which each constitute a separate system)</li> </ul>	∽F-Measure (FM)	
<ul> <li>Calinski-Harabasz (CH)</li> <li>Davies-Boulding (DB)</li> <li>Ball-Hall (BH)</li> <li>Pakhira-Bandyopadhyay-Maulik (PBM)</li> <li>Trace(W) (TW)</li> <li>Point-Biserial (PB)</li> <li>➤ Relative Measures (RMs), which can be construed to be IMs, such as</li> <li>Dunn-Index (DI)</li> <li>Maulik-Bandyopadhyay (MB)</li> <li>McClain-Rao (MR)</li> <li>These can also be grouped as</li> <li>Difference-like Criteria (DLC)</li> <li>Optimization-like Criteria (OLC)</li> <li>V. Requisite Components (e.g., the triumvirate constituents, which each constitute a separate system)</li> </ul>	▷Normalized Mutual Information (NMI)	
<ul> <li>Davies-Boulding (DB)</li> <li>Ball-Hall (BH)</li> <li>Pakhira-Bandyopadhyay-Maulik (PBM)</li> <li>Trace(W) (TW)</li> <li>Point-Biserial (PB)</li> <li>➤ Relative Measures (RMs), which can be construed to be IMs, such as</li> <li>Dunn-Index (DI)</li> <li>Maulik-Bandyopadhyay (MB)</li> <li>McClain-Rao (MR)</li> <li>These can also be grouped as</li> <li>Difference-like Criteria (DLC)</li> <li>Optimization-like Criteria (OLC)</li> <li>V. Requisite Components (e.g., the triumvirate constituents, which each constitute a separate system)</li> </ul>	≻Internal Measures (IMs), such as	
<ul> <li>Ball-Hall (BH)</li> <li>Pakhira-Bandyopadhyay-Maulik (PBM)</li> <li>Trace(W) (TW)</li> <li>Point-Biserial (PB)</li> <li>➤ Relative Measures (RMs), which can be construed to be IMs, such as</li> <li>Dunn-Index (DI)</li> <li>Maulik-Bandyopadhyay (MB)</li> <li>McClain-Rao (MR)</li> <li>These can also be grouped as</li> <li>Difference-like Criteria (DLC)</li> <li>Optimization-like Criteria (OLC)</li> <li>V. Requisite Components (e.g., the triumvirate constituents, which each constitute a separate system)</li> </ul>	∽Calinski-Harabasz (CH)	
<ul> <li>Pakhira-Bandyopadhyay-Maulik (PBM)</li> <li>Trace(W) (TW)</li> <li>Point-Biserial (PB)</li> <li>➤ Relative Measures (RMs), which can be construed to be IMs, such as         <ul> <li>Dunn-Index (DI)</li> <li>Maulik-Bandyopadhyay (MB)</li> <li>McClain-Rao (MR)</li> <li>These can also be grouped as</li> <li>Difference-like Criteria (DLC)</li> <li>Optimization-like Criteria (OLC)</li> </ul> </li> <li>V. Requisite Components (e.g., the triumvirate constituents, which each constitute a separate system)</li> </ul>	□ Davies-Boulding (DB)	
<ul> <li>Trace(W) (TW)</li> <li>Point-Biserial (PB)</li> <li>➤ Relative Measures (RMs), which can be construed to be IMs, such as         <ul> <li>Dunn-Index (DI)</li> <li>Maulik-Bandyopadhyay (MB)</li> <li>McClain-Rao (MR)</li> <li>These can also be grouped as</li> <li>Difference-like Criteria (DLC)</li> <li>Optimization-like Criteria (OLC)</li> </ul> </li> <li>V. Requisite Components (e.g., the triumvirate constituents, which each constitute a separate system)</li> </ul>	⊳Ball-Hall (BH)	
<ul> <li>Point-Biserial (PB)</li> <li>➤ Relative Measures (RMs), which can be construed to be IMs, such as         <ul> <li>Dunn-Index (DI)</li> <li>Maulik-Bandyopadhyay (MB)</li> <li>McClain-Rao (MR)</li> <li>These can also be grouped as</li> <li>Difference-like Criteria (DLC)</li> <li>Optimization-like Criteria (OLC)</li> </ul> </li> <li>V. Requisite Components (e.g., the triumvirate constituents, which each constitute a separate system)</li> </ul>		
<ul> <li>➤ Relative Measures (RMs), which can be construed to be IMs, such as         <ul> <li>□Dunn-Index (DI)</li> <li>□Maulik-Bandyopadhyay (MB)</li> <li>□McClain-Rao (MR)</li> <li>These can also be grouped as</li> <li>□Difference-like Criteria (DLC)</li> <li>□Optimization-like Criteria (OLC)</li> </ul> </li> <li>V. Requisite Components (e.g., the triumvirate constituents, which each constitute a separate system)</li> </ul>		
as ∽Dunn-Index (DI) ∽Maulik-Bandyopadhyay (MB) ∾McClain-Rao (MR) These can also be grouped as ∾Difference-like Criteria (DLC) ∾Optimization-like Criteria (OLC) <b>V. Requisite Components</b> (e.g., the triumvirate constituents, which each constitute a separate system)	▷Point-Biserial (PB)	
<ul> <li>Dunn-Index (DI)</li> <li>Maulik-Bandyopadhyay (MB)</li> <li>McClain-Rao (MR)</li> <li>These can also be grouped as</li> <li>Difference-like Criteria (DLC)</li> <li>○Optimization-like Criteria (OLC)</li> <li>V. Requisite Components (e.g., the triumvirate constituents, which each constitute a separate system)</li> </ul>	► Relative Measures (RMs), which can be construed to be IM	s, such
<ul> <li>Maulik-Bandyopadhyay (MB)</li> <li>McClain-Rao (MR)</li> <li>These can also be grouped as</li> <li>Difference-like Criteria (DLC)</li> <li>○Optimization-like Criteria (OLC)</li> <li>V. Requisite Components (e.g., the triumvirate constituents, which each constitute a separate system)</li> </ul>		
<ul> <li>McClain-Rao (MR) These can also be grouped as         <ul> <li>Difference-like Criteria (DLC)</li> <li>Optimization-like Criteria (OLC)</li> </ul> </li> <li>V. Requisite Components (e.g., the triumvirate constituents, which each constitute a separate system)</li> </ul>		
These can also be grouped as ∽Difference-like Criteria (DLC) ∽Optimization-like Criteria (OLC) V. Requisite Components (e.g., the triumvirate constituents, which each constitute a separate system)		
<ul> <li>Difference-like Criteria (DLC)</li> <li>&gt; Optimization-like Criteria (OLC)</li> <li>V. Requisite Components (e.g., the triumvirate constituents, which each constitute a separate system)</li> </ul>		
<ul> <li>∽Optimization-like Criteria (OLC)</li> <li>V. Requisite Components (e.g., the triumvirate constituents, which each constitute a separate system)</li> </ul>	8 1	
V. Requisite Components (e.g., the triumvirate constituents, which each constitute a separate system)		
each constitute a separate system)		la
	1 1 ( )	nen
Triumvirate Constituents	Triumvirate Constituents	
Adaptive Criteria Weighting Methodology (ACWM)		
Isomorphic Comparator Similarity Measure (ICSM)		
• HDD CVI Measures (HCM)		

In brief, this paper delineates a proposed triumvirate approach for the ascertainment of certain desired DFLs. The paper is structured as follows. Section I provided a backdrop and introduces the problem space of DFLs. Section II provides background information by way of describing the operating environment as well as the state of the challenge for contending with certain selection bias in Criteria Weighting Systems (CWS), the discernment of VSNO in HDD, and the selection of data uncertainty-centric HDD CVI Measures (HCM). Section III provides some theoretical foundations regarding uncertainty, such as Fuzzy Systems Theory (FST), RFS, Grey Systems Theory (GST), and others, as well as the posited/utilized approach for contending with uncertainty; it also delineates some preliminary experimental thoughts/forays regarding the posited performance acceleration approach. Section IV concludes with a discussion, presents some preliminary reflections, puts forth envisioned future work, and the acknowledgements close the paper.

## II. BACKGROUND INFORMATION

Generally speaking, the concept of a fuzzy list should be fairly self-evident and intuitive; however, for the purposes of this paper, it shall be explicitly defined as being related to membership candidacy amidst temporally fluctuating dotted-line relationships, wherein the criteria for membership as well as the desire for membership may be fluid. A fuzzy list may have various types of membership, different grades of membership within the types of membership (e.g., primary, secondary, etc.), varying degrees of membership participation within the grade, and the enumeration goes on. For the most part, T2FS well captures many of the aspects for such a fuzzy list, as underscored by the fact that interval T2FS are among the most prevalent (wherein the secondary grades equate to one) approaches in contemporary times. For example, the notion of a Footprint of Uncertainty (FOU) for, say, primary memberships can be quite useful, as it can readily be depicted in two-dimensions (as contrasted to three-dimensions, which is more complex to depict and decipher) [9]; FOUs lend toward intuitiveness, which is central for explainability and justification, and is essential prior to moving to Type-3 Fuzzy Neural Networks [10]. For example, as noted in our prior work [11], a more intuitive constituent representation can better lend toward analysis; a particular example is provided, wherein "a very large matrix A" is "being factorized into, let us say, matrices B and C" and "ultimately, the desire is that all the involved matrices have no negative elements" [11][12]. However, if a standard method of matrix factorization, such as Singular Value Decomposition (SVD) is leveraged, "the resulting SVD-based lower rank representation leads to both positive and negative elements (which is the antithesis of the intent to have no negative elements), thereby making interpretation quite challenging due to the ensuing ambiguity" [11]. Yet, if the approach vector of Nonnegative Matrix Factorization (NMF) is leveraged, given "the inherent constraint that the factorized matrices be comprised of non-negative (i.e., positive) elements," it can be readily ascertained that "the involved approximation/representation as the sum of positive elements (e.g., matrices, vectors, integers) is more intuitive, logical, and naturalistic given the matrices of positive integers," which can then "facilitate a more robust interpretation of the original matrix data, as it segues to a more intuitive structural representation by parts" [11]. Thus, when this particular SOT is utilized (e.g., commencing with NMF and concluding at a Continuous Wavelet Transform (CWT), an interesting unsupervised Machine Learning (ML) pathway for HVD emerges; however, it should be noted that there are three challenges to be addressed along this sherpa-like SOT pathway: (1) mitigating against selection bias via a more balanced determination of entropy weights in the CWS (i.e., an Adaptive CWS or ACWS), (2) discerning VSNO in HDD to successfully operationalize the ICSM, and (3) determining apropos HCM for QA/QC purposes and the task at hand.

# A. The Challenge of Bias in CWS

According to Chakraborty, Chen, and others, in numerous instances, CWS often utilize Subjective Methods (SMs) that "often lead to biased estimation of criteria weights," which "often results in biased results" [13][14]. SM inherent biases might include, by way of example, particular parameters/certain indices omitted/opted for, etc. A potential mitigation approach to contend with this selection bias, among others, is to use the referenced ACWS, which takes into consideration and complements the SMs with Objective Methods (OMs). The SMs and OMs comprise the constituent elements of the encompassing Multi-Attribute Decision Making (MADM) and Multi-Objective Decision Making (MODM) frameworks; in turn, the MADM and MODM comprise Multi-Criteria Decision Making (MCDM). The objective, then, is to devise a well counterpoised MADM/MODM SM/OM (MMSO) construct for deriving the requisite robust entropy weights. This mitigation against selection bias, via the proposed MMSO construct, constitutes one of the contributions of this paper.

It is essential that the MMSO packages, such as those derived from Github, be gauged for the metrics of Transparency (TY), Flexibility (F), Consistency (C), and Performance (P) (TFCP). After all, TY is vital when endeavoring to mitigate against selection bias, wherein the need is well noted by the Explainable AI (XAI) movement. F is critical for extensibility, particularly when the literature is continuously being refreshed with new hybrid approaches [15]; accordingly the chosen MMSO should be amenable for being combined with other packages. C should be axiomatic given the desire for accuracy (as well as precision, concurrently, to the degree possible). P is a driving factor, which dictates whether the considered approach is feasible or not from a computational vantage point; there are also several underlying facets shaping P, such as that of numerical stability, potential stagnation at local optima (or a differing lack of convergence), etc.

A prospective viable counterpoised construct, such as that experimented with for this paper, might be of the following composition. With regards to MADM SM, the classic Point Allocation (PA) and Saaty's Analytic Hierarchy Process (AHP) might be utilized. Weighted Aggregated Sum Product Assessment (WASPAS) can be utilized as well [16][17][18]. For MADM OM, Diakoulaki et al.'s CRiteria Importance through Intercriteria Correlation (CRITIC) and Hwang & Yoon's Technique of Order Preference by Similarity to an Ideal Solution (TOPSIS) might be selected. Fuzzy VIšekriterijumsko KOmpromisno Rangiranie (VIKOR) can be used as well [19]. For MODM SM, Brauers & Zavadskas' Multi-Objective Optimization by a Ratio Analysis plus the Full Multiplicative Form (MULTIMOORA) can be utilized. MODM OM is a slightly more complicated matter, as Hanine et al. and others have asserted that Mathematical Programming Methods (MPM), ML, and Integrated Approaches (IA) should be considered (not only for MODM OM, but also the other MMSO) [20]; accordingly, a bespoke architectural construct described in [21] is utilized. In essence, as noted in [21], it is a Constriction Factor (CF)-Particle Swarm Optimization (PSO)-Robust Convex Relaxation (RCR)-Long Short-Term Memory (LSTM)-Deep Convolutional Neural Network (DCNN) (CPRLD), which will be discussed in Section III.

For the fuzzy domain, the use of Spherical Fuzzy Sets (SFS), as introduced by Gundogdu et al. [22], are of valueadded proposition as they contribute to some of the specific needs in risk assessment and decision-making (e.g., SFS can accommodate uncertainty and the notion of imprecision/quantitative exactitude for MADM problems) [23]; Ortega et al. affirm with regards to the proposed for MADM SM [24]. Kahraman et al. and Sharaf affirm with regards to that for MADM OM [25][26]. Gundogdu et al. affirm with regards to that for MODM SM [27]. Hopefully, affirmation of the MODM OM selection will occur in the not too distant future. For those cases, wherein the MMSO conjoined multiple packages, the various pairings were designed to be well counterpoised. For example, the pairing might involve complementary structures (e.g., PA is matrixed while AHP is hierarchical) and/or complementary roles (e.g., criteria weights can be derived by CRITIC and, subsequently, ranked by TOPSIS), as noted in prior works.

The notion of an ACWS has long been supported and promulgated by researchers; these include, among others, Li et al., Chai, Skondras, and others [28][29][30]. Along this vein, an ACWS is used for the preliminary experimention and operationalized by the described MMSO construct.

## B. The Challenge of Discerning VSNO for ICSM

Laborde, Vitelli, and others have noted that discerning sparse solutions (e.g., subspace clusters) in HDD is a formidable feat, and certain language, such as "have not been designed for" HDD and "has not been explored prior to the writing of this paper," has been used by researchers to underscore the fairly nascent state of the research being conducted within this arena [31][32]. Suffice it to say, the process of HVD is non-trivial. Many researchers have noted (and the literature is rife with examples) the sensitivity of prototypical clustering classifiers (e.g., K-Means, K-Nearest Neighbor, etc.) to the placement of the initial seeds [33], noise [34], and the lackluster efficacy when confronted by varying cluster sizes, densities, shape, etc. (i.e., constraints of the employed metaheuristics) [35]. The efficacy of these classifiers are predominantly determined by the underlying measures utilized; exemplar measures include distance (e.g., Manhattan, Euclidean, Minkowsky, etc), similarity/dissimilarity (e.g., Cosine, Dice, Jaccard, etc.), and others. Measures for HDD need to be tailored for such; HVD needs to be gauged for its validity (e.g., goodness) and quality (e.g., robustness) of the resultant clusters.

The efficacy of the HVD is predicated upon the underlying workflow sequences, as well as the involved measures. For example, to discern VSNO in HDD, similitude needs to be gauged in HDD. Govaert and Nadif noted that insight could be gleaned from the relationships among the subspace elements, such as that of submatrices (e.g., homogeneous subsets of data). Along this vein, Wang also advocated for a subspace approach [36]. Extrapolating upon this, others (e.g., Majdara, Li, Xianting, etc.) proposed density-based approaches, and yet others (e.g., Zhao, Du, Lu, etc.) put forth grid-based approaches [37][38]. Still others have introduced hybridized approaches; for example, Agrawal et al. introduced a density-based and grid-based approach referred to as Clustering in QUEst (CLIQUE) [38]. As a follow-on enhancement to CLIQUE, Merging Adaptive Finite Intervals And (MAFIA) was introduced by Nagesh et al. [39]. Still other approaches include those that are Wavelet Transform (WT)-based. This should be of no surprise, since WT are a recognized method "to summarize high-dimensional data in a few numbers" [40].

The literature has shown various researchers promulgating various WT in HDD. For example, Bruce et al., Qu et al, and Tuna et al. have championed Discrete WT (DWT). Interestingly, as noted in both prior work and ongoing unpublished work (e.g., "AI-Facilitated Dynamic Threshold-Tuning for a Maritime Domain Awareness Module," "AI-Facilitated Selection of the Optimal Nondominated Solution for a Serious Gaming Information Fusion Module," etc.), for the purposes of this paper, the Continuous Wavelet Transform (CWT) has certain advantages over other forms of WT [41]. For example, CWT tends to have better resolution than, say, DWTs, which are not only characterized by constrained sampling and fixed windowing, but are also beset with spectral leakage. The Stationary Wavelet Transform (SWT), as an extension of DWT, is not necessarily beset with spectral leakage, but it does tend to be overdetermined/redundant in its representation. Given that CWTs are particularly amenable to time series analysis and are very well suited for implementation aboard the CPRLD architecture, which has "successive convolutional layers (which contain the cascading of ever smaller 'CWT-like' convolutional filters)," CWTs are the preferred WT embodiment [21]. The implementation described in [11][21][42] and in Section III, along with an additional DCNN-3 to assist with complexity reduction, is another contribution of this paper.

As noted in the beginning of this Section II and in [21], an effective SOT begins with MMF, progresses to a Gaussian Composite Model (GCM), which then undergoes a transformation to a Multiresolution Matrix Factorization (MMF), a Corresponding WT (CORWT), and "an Enhanced CORWT (ECORWT), which was operationalized by way of a CWT PyWavelet Schema" (CPS) [11]. This SOT progression was operationalized by the CPRLD (and the additional DCNN-3), and the resultant CWT (seguing from the ECORWT) is utilized for fleshing out the wavelet spacebased mapping ecosystem, as a facilitating precursor to the HVD operationalization.

The HVD runway is underpinned with soft clustering; this provides the requisite versatility of more granular and variegated classification; this is distinguished from hard clustering, wherein there is classification into only one cluster. The characterization of soft versus hard clustering should be reminiscent of T2FS (as contrasted to the Type-1 Fuzzy Set or T1FS, which only accommodates membership invariableness). In addition, ongoing work has indicated that, Three-Way Soft Clustering (TWSC) nicely suffices for the purposes at hand; TWSC is suitably defined via "samples in the positive region as belonging to the cluster, and samples in the negative region as not belonging to the cluster" [43].

The notion of TWSC (and hybridizations thereof) is well supported and espoused by researchers such as Wang, Yu, Ali, Yang, and others [44][45][46][47]. Also, the "fuzzy clustering" and CWT approach seems to be a well recognized combinatorial, as evidenced by the works of Jafari, Kumar, and others [48][49]. Taking these two described approaches, the HVD for this paper is operationalized by the TWSC and CWT combinatorial (aboard the CPRLD with DCNN-3). This updated implementation is another of the contributions of this paper.

#### C. The Challenge of Selecting Apropos HCMs

With regards to the process of HVD, Ko and others view the underlying HCM via the groupings of: (1) data certainty, and (2) data uncertainty [51]. The predominant share of HCM center upon (1), and Tavakkol et al. even noted, "To the best of our knowledge, there is not any clustering validity index in the literature that is designed for uncertain objects and can be used for validating the performance of uncertain clustering algorithms" [52]. In essence, the particular area is in an emerging state. By way of background, HCM are generally classified into three groupings: External Measures (EMs), Internal Measures (IMs), and Relative Measures (RMs). EMs are more disposed towards leveraging cluster structures/resultants from data sources not necessarily intrinsic to the clusters and data at-hand. IMs are more focused upon the affinity aspect, which exists predominantly within the clusters and data at-hand, as well as place an emphasis on compactness/cohesion. RMs, which are sometimes construed to be an extension of IMs, have a tasking that is more akin to comparing/contrasting variegated cluster structures by leveraging what is known about various EMs and IMs, etc. Exemplars of EM include F-Measure (FM), Normalized Mutual Information (NMI), etc. Examples of IM include Calinski-Harabasz (CH), Davies-Boulding (DB), etc. RM can include Dunn-Index (DI), Maulik-Bandyopadhyay (MB), etc. As noted by Vendramin and others, RM can be construed to be a subset of IM (which can be construed to encompass "Optimization-like Criteria" or OLC and "Difference-like Criteria" or DLC), and RM can refer, in particular, to DLC, wherein a baseline reference can be established and utilized to determine relative improvement(s) over a certain time frame [53][54]. Extrapolating upon other prior/concurrent work, this paper utilizes a DLC orientation when treating RM, as it more closely resonates with the notion of a baseline reference in the evaluation of HVD performance over a period of time.

Various researchers, such as Vendramin et al., have illuminated some interesting prospective performance acceleration opportunities. For example, as discussed in [54], while the seminal figures of "Milligan and Cooper" had "evaluated" the IM/RM of "McClain-Rao" (MR) as an OLC, Vendramin et al., among others, found that MR "performed significantly better (eight times more accurately)" when transforming DLC to OLC (e.g., better results) prior to any evaluation [54]. An examination began in prior/concurrent work and continued on into the considerations of this paper. Precursor work involved determining which HCMs have been considered for facilitating the DLC Candidate List (CL). Ensuing work centered upon conducting an extensive literature review and ascertaining which HCMs were prospective candidates that warranted further exploration. The underlying logic centers upon the conviction that if the classification related to DLCs can be augmented, and the involved transformations, such as that of DLC to OLC, can be accelerated, then the ensuing enhanced HVD process can,

likely, better provide for and facilitate the overall involved underpinning AI/ML processes.

The need for a robust HCM apparatus is underscored by Tavakkol, Vendramin, and others. Comparisons as well as performance acceleration opportunities have been looked to by Arbelaitz et al., Pakgohar et al. (who differ from Vendramin et al. in terms of their perspective on viable conversion methods, such as DLC to OLC), as well as many other researchers. Suffice it to say, the exploration of useful transformation methods, both from Vendramin's and Pakgohar's vantage points, are being explored in an ongoing fashion. Both have valid points, and for the purposes of this paper, Vendramin's posits were examined.

#### **III.** THEORETICAL FOUNDATIONS & EXPERIMENTATION

The ascertainment of a DFL is a non-trivial challenge that draws upon various foundational works to tackle the notion of uncertainty. There are several well recognized and acknowledged scientific method-based formalized systems for addressing uncertainty. These include, among others, the works of Cardano, Pascal, Fermat, Bernoulli, Laplace, as well as the contributions of others, to Probability [& Statistics] Systems Theory (PST), Zadeh's FST [55], Yang & Hinde's RFS (an extension of Pawlak's Rough Set (RS) and FST) (e.g., RWS that contain inconsistent data) [56], and Deng's GST [57]. This paper capitalizes upon these and others to facilitate the addressing of uncertainty.

Uncertainty is necessarily counterpoised with ambiguity, and both are impacted via the time available along a Decision Engineering Pathway (DEP); the referenced time availability can be classified as: "(1) Uncompressed Decision Cycles (UDC), and (2) Compressed Decision Cycles (CDC)" [58]; under a CDC paradigm or "tight time constraints, it accepts higher uncertainty (i.e., sparse data) given the condition of lower ambiguity" (i.e., Lower Ambiguity, Higher Uncertainty or LAHU), and this roughly translates to the consideration that an isomorphic scenario has manifested previously within the available historical data. Conversely, if there exists a condition of higher ambiguity" (i.e., Higher Ambiguity, Lower Uncertaintylo or HALU), wherein the isomorphic scenario is nonexistent within the historical data, there will be a proactive seeking of more data "to lower uncertainty" so as to move towards a more acceptable state [58]. This described LAHU/HALU Module (LHM) is key for DEP by determining whether more data is needed or not, such as by way of the resultants from the ICSM [58]. Restated, under a LAHU paradigm, the LHM will not seek further resultants, so the resultants of the ICSM may not be required.

It can be seen that the HVD underpinning the LHM is critical, and the two pillars are that of TWSC and CWT. For TWSC, the format/lexicon of Wang is utilized, "assuming that  $TWSC = \{TWSC_1, ..., TWSC_x\}$  is a family of clusters within ecosystem  $E = \{E_1, ..., E_y\}$ , and m = 1, ..., x, it can resemble (1):

$$TWSC_m = (PR(TWSC_m), BR(TWSC_m))$$
(1)

wherein the Positive Region  $(TWSC_m) = PR(TWSC_m)$ , Boundary Region  $(TWSC_m) = BR(TWSC_m)$ , and the Negative Region  $(TWSC_m) = NR(TWSC_m) = E - (PR(TWSC_m) \cup BR$  $(TWSC_m))$ , and wherein  $PR(TWSC_m)$  is the set of objects that are definitively a part of  $TWSC_m$ ,  $BR(TWSC_m)$  is the set of objects that possibly belong to  $TWSC_m$ , and  $NR(TWSC_m)$  is the set of objects that definitively are not part of  $TWSC_m$ ." [59].

On the CWT side, The CWT is defined by (2) [50]:

$$CWT(\alpha,\beta) = \int I(t)MW(t)dt = \frac{1}{\sqrt{\alpha}} \int I(t)MW_{\alpha}^{\gamma}\left(\frac{t-\beta}{\alpha}\right) dt (2)$$

wherein I is the input,  $\alpha$  is the scale factor,  $\beta$  is the translation factor, y is the complex conjugate, and MW(t) is the Mother Wavelet function [50].

In contemporary times, DFLs are formulated (to the extent that they are) based upon a myriad of criteria at a particular instance in time. Yet, oftentimes, SMs (as discussed in Section IIA, are heavily used for the criteria weighting, which segues to selection bias. Hence, it is critical to buttress the TWSC-CWT for the HVD by way of the MMSO and HCM. Taking the MMSO first, the composition is shown in Figure 1, wherein the orange-outlined boxes are MODM-related and the blue-outlined boxes are MADM-related; the same holds true for the arrows associated with these colors.

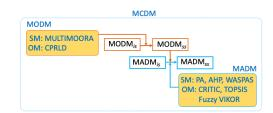


Figure 1. MCDM's MODM<sub>ss</sub> Facilitation of MADM<sub>is</sub> to MADM<sub>ss</sub> Progression and Experimental MMSOs

As noted in [21], the "MODM solution set ( $MODM_{ss}$ )" can indeed facilitate "the MADM input set (MADMis) to MADM<sub>ss</sub> progress," particularly when leveraging a specific bespoke formulated notion to help operationalize the HVD, via the following lynchpin — a bifurcated Relationship Membership Stream (RMS) [21]. First, FST (HVD-1a) is considered along with RFS (HVD-2a), which is an extension of HVD-1a and RS (HVD-1b). Second, GST (HVD-2b) can improve the robustness of HVD-2a. As noted in various related prior/concurrent work leading up to this paper, if the RMS (e.g., entity, attribute, etc.) "is discontinuous," HVD-2b "can be leveraged; otherwise, "given а continuous/continuous alternative paradigm, then other" PST "approaches might be utilized, such as Information Entropy Methods (IEMs)" (HVD-3), "whose strength resides in ascertaining 'unknown attribute weights" [60][21]. Of course, the RMS can be either discontinuous or continuous (e.g., pulsed, rather than continuous), and this is reflected in purple in Figure 2 below. The constituent parts of MCDM (i.e., MADM and MODM) are reflected in blue, and the various HVD are depicted in green.



Figure 2. RMS Paradigms for the MMSO Support of HVD

The orchestration of the MMSO can be seen with the endeavored counterpoising of MADM and MODM within the MCDM construct.

Any existing selection bias (hopefully, somewhat mitigated by the MMSO construct) is also compounded by the frequent dearth of a robust Quality Assurance/Quality Control (QA/QC) mechanism. The QA/QC mechanism is very much needed to undertake apropos validity testing. Furthermore, insights into related entities (which might be highly relevant in determining membership affinity) is often lacking, which can skew the membership value pertaining to determinations. Accordingly, various such HCM experimentation approaches had been initiated in prior/concurrent work, and the exploration continues on into this paper. This is reflected in Table II below.

TABLE II. HCM FOR HVD EXPERIMENTATION FACETS FOR DLC TO OLC PROSPECTIVE CANDIDACY

I	II	III	IV	v	VI	VII	VIII	IX
MR	DLC	Min;Elbow	WB	O(nN <sup>2</sup> )		$\checkmark$	$\checkmark$	
вн	DLC	Max <sub>diff</sub> ;Elbow	W	O(nN)				
DI	OLC	Max;Max;Max	WB	O(nN <sup>2</sup> )		$\checkmark$	~	
РВМ	OLC	Max;Max	WBD	O(n(k <sup>2</sup> +N)				$\checkmark$
тw	DLC	Max <sub>diff</sub> ;Elbow	W	O(nN)				
РВ	OLC	Max;Max	WB	O(nN <sup>2</sup> )				~

In essence, Column I lists some exemplar HCMs: MR, Ball-Hall (BH), DI, Pakhira-Bandyopadhyay-Maulik (PBM), Trace(W) (TW), and Point-Biserial (PB). Column II notes the DLC/OLC presort, as presented by Vendramin and Liu [54][61]. Column III provides some trade-off inflection points in the way of "elbows" (e.g., positive concavity) or "knees" (e.g., negative concavity) as well as the method posited to ascertain optimality (e.g., partition), wherein "the smallest index value" is denoted by Min and the largest by Max [63]; As noted in [63], Maxdiff refers to the optimal K seguing to the maximum difference "between ... successive slopes" [61][62][63]. Column IV uses Powell's convention/nomenclature of "Within-cluster (W), Betweencluster (B), and full Dataset (D)" [62]. Column V delineates the computational complexity [38][54][64]. The P of TFCP for the various normal distributions, increasing degree of overlap, global optimum, as well as paradigms that are generally affirmed (and are affirmed by other benchmarks) are checked off for the pertinent cells of Columns VI, VII, VIII, and IX, respectively, and commonalities are noted in green [38][54][64].

The various aspects discussed in this Section III are operationalized aboard the CPRLD (with DCNN-3) construct, which involves a "DCNN" and "Generative Adversarial Network (GAN)" amalgam (DCNN-GAN or DCGAN)" to avoid mode failure/collapse (i.e., "Helvetica Scenario") as well as a distinct/disparate DCNN to handle the RCR (DCNN-1) and yet another DCNN to handle the CWT derivation (DCNN-2)," via the SOT previously discussed, as the chosen approach vector for managing the HDD mappings [47][21][65]. Furthermore, a DCNN-3 is added to buttress the handling of additional non-convex problems that may be spawned from the RCRs, and this is shown in Figure 3.



Figure 3. CPRLD Construct with additional DCNN-3

As a continuation of prior/concurrent work, this paper reviewed the findings put forth (by the researchers cited within) so as to posit conducive conditions for prospective performance accelerations (e.g., DLC candidates); as also noted in concurrent work, and to re-articulate the point, it turns out that MR, BH, and TW potentially constituted viable DLC candidates, among others, while DI, PB, and PBM exhibited performance possibilities, which need to be explored as part of future work. Some of categorical commonalities of this prospective candidate set are green highlighted. In addition, the disparities (and consensus) are also noted by way of the the varying colors. To re-articulate a point from prior/concurrent work, as pertains to the DLC commonality (e.g., for MR), the "value that minimizes the index indicates the optimal cluster number," while for BH, the value that *maximizes* the "difference between levels is used to indicate the optimal solution." It should also be noted that — unlike stopping rules, which constitute a cessation of the iterations - the DLC paradigm has the value-added proposition of exhibiting peaks (e.g., Max, Min) at OLC areas [66]. In essence, the DLC to OLC prospective candidacy determination constituted potential performance acceleration opportunities. In addition, central to the determination of appropriateness, for the various HCMs, was the evaluation for prospective performance acceleration via the previously cited SOT (i.e., NMF->GCM->MMF->CORWT->ECORWT->CPS) prior to any assessment.

The experimentation herein operationalized the discussed framework of this paper, as shown in Figure 4. The novelty of the framework was rooted by several contributions, among others: (1) the mitigation against selection bias, via the proposed construct, which included the additional use of WASPAS and Fuzzy VIKOR, (2) The specific implementation, via the enhanced CPRLD architecture, which capitalized upon the benefit of using a DCNN-3, (3) the TWSC and CWT combinatorial (aboard the CPRLD with DCNN-3) to operationalize the HVD, and the utilization of the LHM to optimize performance (e.g.,

determining that it was not necessary to seek further resultants from the ICSM) along the DEP.

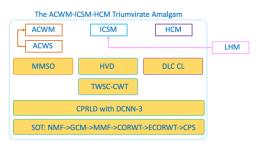


Figure 4. The ACWM-ICSM-HCM Triumvirate Amalgam with LHM

The Section III experimentation section explored a triumvirate amalgam of (1) apropos HCM that are data uncertainty-centric, (2) an ICSM to gauge similitude, via the discernment of VSNO clusters in HDD (a.k.a., HVD), and (3) an Adaptive Criteria Weighting Methodology (ACWM), underpinned by an ACWS, to derive the requisite entropy weights. Collectively, these three separate modules, of the described triumvirate approach, demonstrated the viability of the illuminated DFL pathway, which exhibited some promise during the preliminary experimentation phase.

#### IV. CONCLUSION & FUTURE WORK

The nexus of AI with the notions of uncertainty and ambiguity represents a complex environment, wherein the interpretation may be fluid amidst various computational complexities. For example, AI/ML rule-based systems do not well handle ambiguity. Even for the more adaptable AI/ML systems, uncertainty besets various aspects, such as data (e.g., incomplete, noisy), perception (e.g., the inherent limitations of the sensors), models (e.g., hyperparameters to be tuned, optimization algorithms/heuristics utilized), algorithms (e.g., different NMs segue to different results for the identical problem), etc. This constitutes a herculean challenge, as AI for RWS must necessarily not only provide posits, but it necessarily needs to provide a level of certainty regarding those posits. This gauging of uncertainty in RWS applications (e.g., medical diagnoses, system-initiated emergency braking for vehicles, etc. [67]) directly impacts reliability and safety. This is especially the case for semiautonomous and autonomous RWS. Hence, the efficacy of the LHM and discussed triumvirate (and the crucial DCNN-3 component) are central to the discussion.

With regards to the triumvirate, the formulation of a robust DFL is indeed a non-trivial feat. Among various potential approaches, the pathway explored within this paper was that of a specific triumvirate amalgam: ACWM-ICSM-HCM. For the preliminary experimentation touched upon herein, the underpinning ACWS of the ACWM was operationalized by the delineated MMSO construct, the HVD was effectuated the TWSC-CWT, and the selection of apropos HCMs was explored for potential performance enhancement opportunities; in particular, the prior works of

well-known researchers were examined and, in many cases, affirmed. Suffice it to say, the ACWM-ICSM-HCM triumvirate constitutes only the beginnings of a prospective DFL pathway, and further exploration and experimentation, such as that referenced in Section III, regarding future work. remains to be performed. Having said that, the SOTs described herein, and their potentialities, seem to warrant further investigation. Likewise, the MMSO Construct shown in Figure 1 seems to be a viable foundation upon which to build; similarly, the RMS shown in Figure 2 has well captured many of the foundational contributions from the literature and seems to remain a viable formulation. Finally, the Table II excerpt illuminates a sampling of the various categorical parameters that need to be further explored in future work to further flesh out the posits of Vendramin, Pakgohar, and others. Overall, the presented triumvirate approach did indeed endeavor to address the selection bias issue, via the semblance of an ACWM for a more balanced criteria weighting schema. It also incorporated the thoughts of seminal figures and contemporary researchers with regards to discernment of VSNO in HDD. It further considered HCM in the context of practicality: QA/QC and the task at hand. For these reasons, the ACWM-ICSM-HCM triumvirate approach, as a contribution to the DFL challenge (and the overarching complex problem of risk-prediction-decision in advanced AI/ML systems), warrants further investigation, as it covers a thematic that is crucial for IF in dynamic RWS, and the paper reviewed a series of challenges for more optimal MCDM and DEP. The proposed logic/premise (the notion that if the classification related to DLCs can be enhanced, and the involved transformations, such as that of DLC to OLC, can be expedited, then the ensuing facilitated HVD process can likely better support the overall involved underpinning AI/ML processes) exhibits promise. Moreover, the proposed triumvirate approach seems to have potential in addressing the stated overarching objectives.

#### ACKNOWLEDGMENT

This paper is part of a series of papers under a Quality Control Program (QCP) implemented by the Quality Assurance/Quality Control (QA/QC) unit — attached to the Underwatch initiative of VTIRL, VT — for I-PAC.

#### REFERENCES

- A. Khuman, Y. Yang, R. John, and S. Liu, "R-fuzzy sets and grey system theory," Proc. 2016 IEEE Int. Conf. Syst. Man Cybern., Oct. 2016, pp. 004555–004560, doi: 10.1109/SMC.2016.7844949.
- [2] M. Keshavarz-Ghorabaee, "Determination of objective weights using a new Method Based on the Removal Effects of Criteria (MEREC)," Symmetry, vol. 13, pp. 1–20, Mar. 2021, doi: https://doi.org/10.3390/sym13040525.
- [3] T. Perry, "Atari Alumni Talk About the Tall Tales They Told to Launch an Industry," IEEE Spectrum, Sep. 2016, [Online]. Available from: https://spectrum.ieee.org/atari-alumni-talkabout-the-tall-tales-the-told.

- [4] T. Fujimoto and D. Heller, "Industries and Disasters: Building Robust and Competitive Supply Chains," Nova Science Publishers, Dec 2017.
- [5] M. Agrawal, R. Kumar and N. Das, "Software Centric Driver Fatigue Discernment System Using Computer Vision," Int. Conf. on Inform. (ICI), Apr. 2022, pp. 120-125, 10.1109/ICI53355.2022.9786872.
- [6] A. Ramos-Soto and M. Pereira-Farina, "On modeling vagueness and uncertainty in data-to-text systems through fuzzy sets," [Online]. Available from: https://doi.org/10.48550/arXiv.1710.10093.
- [7] J. Kang, N. Kim, D. Kwon, J. Ok, S. Kwak, "Leveraging Proxy of Training Data for Test-Time Adaptation," Proc. of the 40<sup>th</sup> Int. Conf. on Machine Learning, 2023, pp. 1-16, doi: https://openreview.net/forum?id=VVGNInOAm9.
- [8] T. Hy and R. Kondor, "Multiresolution Matrix Factorization and Wavelet Networks on Graphs," 39<sup>th</sup> Int. Conf. on Machine Learning, 2022, pp. 1-18, doi: https://openreview.net/pdf?id=C3802ri8VYI.
- [9] J. Figueroa-García, R. Neruda, Y. Chalco-Cano, and H. Román-Flores, "On the relationship between the centroid and the footprint of uncertainty of Interval Type-2 fuzzy numbers," 2020 IEEE Int. Conf. on Fuzzy Syst. (FUZZ-IEEE), Jul. 2020, pp. 1-7, doi: 10.1109/FUZZ48607.2020.9177600.
- [10] O. Elhaki, K. Shojaei, A. Mohammadzadeh, "Robust state and output feedback prescribed performance interval type-3 fuzzy reinforcement learning controller for an unmanned aerial vehicle with actuator saturation," IET Control Theor. and Appl., pp. 605-627, Dec. 2022, doi: https://doi.org/10.1049/cth2.12415.
- [11] S. Chan, "Bespoke Sequence of Transformations for an Enhanced Entropic Wavelet Energy Spectrum Discernment for Higher Efficacy Detection of Metamorphic Malware," The Eighth Int. Conf. on Cyber-Technol. and Cyber-Syst., Sep. 2023, pp. 46-52, ISSN: 2519-8599, ISBN: 978-1-68558-113-8.
- [12] A. Zaeemzadeh, M. Joneidi, B. Shahrasbi, and N. Rahnavard, "Missing Spectrum-Data Recovery in Cognitive Radio Networks Using Piecewise Constant Nonnegative Matrix Factorization," MILCOM 2015 - 2015 IEEE Mil. Commun. Conf., Oct. 2015, pp. 238-243, doi: 10.1109/MILCOM.2015.7357449.
- [13] S. Chakraborty, R. Raut, T. Rofin, and S. Chakraborty, "A comprehensive and systematic review of multi-criteria decision-making methods and applications in healthcare," Healthcare Analytics, vol. 4, pp. 1-23, Dec. 2023, doi: https://doi.org/10.1016/j.health.2023.100232.
- [14] C. Chen, "A novel multi-criteria decision-making model for building material supplier selection based on entropy-AHP weighted TOPSIS," Entropy, vol. 22, pp. 2–9, Feb. 2020, doi: https://doi.org/10.3390/e22020259.
- [16] E. Zavadskas, Z. Turskis, J. Antucheviciene, and A. Zakarevicius, "Optimization of Weighted Aggregated Sum Product Assessment," Elektronika ir Elektrotechnika, vol. 122, Jul. 2012, pp. 1-6, doi: https://doi.org/10.5755/j01.eee.122.6.1810.
- [17] S. Sorooshian, N Azizan, and N. Ebrahim, "Weighted Aggregated Sum Product Assessment," Math. Model. of Eng. Problems, vol. 9, pp. 873-878, Aug. 2022, doi: 10.18280/mmep.090403.
- [18] C. Radulescu, M. Radulescu, and R. Boncea, "A Multi-Criteria Decision Support and Application to the Evaluation

of the Fourth Wave of COVID-19 Pandemic," Entropy, vol. 23, pp. 1-23, May 2022, doi: https://doi.org/10.3390/e24050642.

- [19] V. Thiagarasu and V. Rengaraj, "A MADM Model with VIKOR Method Decision Making Support Systems," Int. J. of Novel Research in Comput. Sci. and Softw. Eng., vol. 2, pp. 63-81, Apr 2015, ISSN 2394-7314.
- [20] M. Hanine et al., "An Intuitionistic Fuzzy Approach for Smart City Development Evaluation for Developing Countries: Moroccan Context," Mathematics, vol. 9, pp. 1-22, Oct 2021, doi: https://doi.org/10.3390/math9212668.
- [21] S. Chan, "AI-Facilitated Ambient Factor-Based Annealment and Resiliency Sufficiency in Austere Locales," IEEE Int. Conf. on Smart-Green Technol. in Elec. and Inf. Syst.," Nov. 2023, pp. 1-6, doi: 10.1109/ICSGTEIS60500.2023.10424230.
- [22] F. Gündoğdu and C. Kahraman, "Spherical fuzzy sets and spherical fuzzy TOPSIS method," J. Intell. Fuzzy Syst., vol. 36, pp. 337–352, Feb. 2019, doi: 10.3233/JIFS-181401.
- [23] Y. Donyatalab, S. Seyfi-Shishavan, E. Farrokhizadeh, F. Gundogdu, and C. Kahraman, "Spherical Fuzzy Linear Assignment Method for Multiple Criteria Group Decision-Making Problems," Informatica, vol. 31, pp. 707-722, Oct. 2020, doi: 10.15388/20-INFOR433.
- [24] J. Ortega, S. Moslem, and D. Esztergar-Kiss, "An Integrated Approach of the AHP and Spherical Fuzzy Sets for Analyzing a Park-and-Ride Facility Location Problem Example by Heterogeneous Experts," IEEE Access. pp. 55316-55325, Jun. 2023, doi: 10.1109/ACCESS.2023.3281865.
- [25] C. Kahraman, S. Onar, and B. Oztaysi, "A Novel spherical fuzzy CRITIC method and its application to prioritization of supplier selection criteria," J. of Intell. & Fuzzy Syst.: Appl. In Eng. And Technol., vol. 42, pp. 29-36, Jan. 2022, doi: https://doi.org/10.3233/JIFS-219172.
- [26] I. Sharaf, "A new approach for spherical fuzzy TOPSIS and spherical fuzzy VIKOR applied to the evaluation of hydrogen storage systems," Fuzzy Syst. and their Math., vol. 27, pp. 4403-4423, Feb. 2023, doi: 10.21203/rs.3.rs-1025439/v1.
- [27] F. Gundogdu, "A spherical fuzzy extension of MULTIMOORA method," J. of Intell. & Fuzzy Syst., vol. 38, pp. 963-978, Jan. 2020, doi: https://doi.org/10.3233/JIFS-179462.
- [28] H. Li, et al., "Learning adaptive criteria weights for active semi-supervised learning," Inf. Sci., vol. 561, pp. 286-303, Jun. 2021, doi: https://doi.org/10.1016/j.ins.2021.01.045.
- [29] J. Chai and X. Wang, "Fairness with Adaptive Weights," Proc. of the 39th Int. Conf. on Mach. Learn., 2022, pp. 2853-2866.
- [30] E. Skondras, A. Michalas, N. Tsolis, and D. Vergados, "A Network Selection Scheme with Adaptive Criteria Weights for 5G Vehicular Systems," 9<sup>th</sup> Int. Conf. on Inf., Intell., Syst., and App., Feb. 2019, pp., doi: 10.1109/IISA.2018.8633595.
- [31] J. Laborde, P. Stewart, Z. Chen, Y. Chen, and N. Brownstein, "Sparse clusterability: testing for cluster structure in high dimensions," BMC Bioinformatics, vol. 24, pp. 1-27, Mar. 2023, doi: 10.1186/s12859-023-05210-6.
- [32] V. Vitelli, "A novel framework for joint sparse clustering and alignment of functional data," Int. Symp. on Nonparametric Statist., vol. 36, pp. 182-211, May 2023, doi: https://doi.org/10.1080/10485252.2023.2206499.
- [33] S. Deng, "Clustering with Fuzzy C-Means and Common Challenges," J. Phys.: Conf. Ser., vol. 1453, pp. 1-6, 2020, doi: 10.1088/1742-6596/1453/1/012137.
- [34] S. Im, M. Qaem, B. Moseley, X. Sun, and R. Zhou, "Fast Noise Removal for k-Means Clustering," Proc. of the Twenty Third Int.Conf. on Artif. Intell. and Statist., vol. 108, pp. 456-

466, Apr. 2020, [Online]. Available at: https://doi.org/10.48550/arXiv.2003.02433.

- [35] J. Li, Y. Horiguchi, and T. Sawaragi, "Cluster Size-Constrained Fuzzy C-Means with Density Center Searching," Int. J. of Fuzzy Log. and Intell. Syst., vol. 20, pp. 346-357, Dec. 2020, doi: https://doi.org/10.5391/IJFIS.2020.20.4.346.
- [36] J. Wang, X. Liu, and H. Shen, "High-dimensional data analysis with subspace comparison using matrix visualization," Sage Journals, vol. 18, pp. 94-109, Oct. 2017, doi: https://doi.org/10.1177/1473871617733996.
- [37] J. Zhao, J. Tang, T. Fan, C. Li, and L. Xu, "Density peaks clustering based on circular partition and grid similarity," Concurrency and Comput.: Pract. and Experience, vol. 32, Nov. 2019, doi: https://doi.org/10.1002/cpe.5567.
- [38] M. Du and F. Wu, "Grid-Based Clustering Using Boundary Detection," Entropy, vol. 24, pp. 1-19, Nov. 2022, doi: 10.3390/e24111606.
- [39] M. Prasad and T. Srikanth, "A Survey on Clustering Algorithms and their Constraints," Int. J. of Intelligent Syst. and App. in Eng., vol. 11, pp. 165-179, May 2023.
- [40] S. Buschow, J. Pidstrigach, and P. Friederichs, "Assessment of wavelet-based spatial verification by means of a stochastic precipitation model (wv\_verif v0.1.0)," Geosci. Model Develop., vol. 12, pp. 3401-3418, Aug. 2019, doi: 10.5194/gmd-12-3401-2019.
- [41] A. Obadi, M. Zeghid, P. Kan, P. Soh, M. Mercuri, and O. Aldayel, "Optimized Continuous Wavelet Transform Algorithm Architecture and Implementation on FPGA for Motion Artifact Rejection in Radar-Based Vital Signs Monitoring," IEEE Access, vol. 10, pp. 126767-126786, Nov. 2022, doi: 10.1109/ACCESS.2022.3223350.
- [42] T. Wang, C. Lu, Y. Sun, M. Yang, C. Liu, and C. Ou, "Automatic ECG Classification Using Continuous Wavelet Transform and Convolutional Neural Network," Entropy, vol. 23, pp. 1-13, Jan. 2021, doi: 10.3390/e23010119.
- [43] M. Du, J. Zhao, J. Sun, and Y. Dong, "M3W: Multistep Three-Way Clustering," IEEE Trans. on Neural Netw. and Learning Syst., pp. 1-14, Sep. 2022, doi: 10.1109/TNNLS.2022.3208418.
- [44] P. Wang, "A Three-Way Clustering Method Based on Ensemble Strategy and Three-Way Decision," Inf., vol. 10, pp., Feb. 2019, doi: https://doi.org/10.3390/info10020059.
- [45] H. Yu, "A three-way cluster ensemble approach for largescale data," Int. J. of Approxi. Reasoning, vol. 115, pp. 32-49, Dec. 2019, doi: https://doi.org/10.1016/j.ijar.2019.09.001.
- [46] B. Ali, N. Azam, J. Yao, "A three-way clustering approach using image enhancement operations," Int. J. of Approx. Reasoning, vol. 149, pp. 1-38, Oct. 2022, doi: https://doi.org/10.1016/j.ijar.2022.07.001.
- [47] K. Yang, Y. Shi, Z. Yu, Z. Zong, J. Bi, and M. Wang, "Hybrid Clustering Solutions Fusion based on Gated Three-way Decision," Int. Joint Conf. on Neural Networks, pp. 1-10, Aug. 2023, doi: 10.1109/IJCNN54540.2023.10191633.
- [48] A. Jafari and M. Morradi, "Using Supervised Fuzzy Clustering and CWT for Ventricular Late Potentials (VLP) Detection in High-Resolution ECG Signal," 11<sup>th</sup> Mediterranean Conf. on Medical and Biomedical Eng. and Comput., Jan. 2007, pp. 99-104, doi: 10.1007/978-3-540-73044-6 26.
- [49] T. Kumar and C. Swapna, "Segmentation of image with DT-CWT and NLM filtering using fuzzy c-means clustering," 2014 IEEE Int. Conf. on Comput. Intell. and Comput. Research, Dec. 2014, pp. 1-4, doi: 10.1109/ICCIC.2014.7238367.
- [50] H. Liang and K. Ho, "Identification of digital modulation types using the wavelet transform," IEEE Mil. Commun.

Conf. Proc., pp. 427-431, Nov. 1999, doi: 10.1109/MILCOM.1999.822719.

- [51] C. Ko, J. Baek, B. Tavakkol, and Y. Jeong, "Cluster Validity Index for Uncertain Data Based on a Probabilistic Distance Measure in Feature Space," Sensors, vol. 23, pp. 1-14, Apr. 2023, doi: 10.3390/s23073708.
- [52] B. Tavakkol, M. Jeong, S. Albin, "Validity indices for clusters of uncertain data objects," Ann. of Oper. Res., vol. 303, pp. 321-357, Aug. 2021, doi: https://doi.org/10.1007/s10479-018-3043-4.
- [53] D. Moulavi, P. Jaskowiak, R. Campello, A. Zimek, and J. Sander, "Density-Based Clustering Validation," Proc. of the 14th SIAM Int. Conf. on Data Mining, Apr. 2014, pp. 839-847, doi: 10.1137/1.9781611973440.96.
- [54] L. Vendramin, R. Campello, and E. Hruschka, "Relative Clustering Validity Criteria: A Comparative Review," Statist. Anal. and Data Mining, vol. 3, pp. 209-235, Jul. 2010, doi: https://doi.org/10.1002/sam.10080.
- [55] A. Mammadov and F. Gurbanov, "Fuzzy Logic of Lutfi Zadeh and Methodological and Epistemological Analaysis of Set Theory," Sci., Educ. and Innov. in the context of modern problems, vol. 5, pp. 100-110, May 2022.
- [56] A. Mardani et al., "Recent Fuzzy Generalisations of Rough Sets Theory: A Systematic Review and Methodological Critique of the Literature," Complexity, vol. Oct. 2017, pp., 2017, doi: https://doi.org/10.1155/2017/1608147.
- [57] Q. Li and Y.Lin, "Reviewpaper: a briefing to grey systems theory,"J. Syst. Sci. Inf., vol. 2, pp. 178–192, Apr. 2014, doi: https://doi.org/10.1515/JSSI-2014-0178.
- [58] S. Chan, "Resilient Decision Systems and Methods," U.S. Patent 11,862,977, Jan 2 2024.
- [59] P. Wang, Q. Liu, G. Xu, and K. Wang, "A Three-Way Clustering Method Based on Ensemble Strategy and Three-Way Decision," Inf., vol. 10, pp. 1-13, Feb. 2019, doi: https://doi.org/10.3390/info10020059.
- [60] S. Khuman, "The similarities and divergences between greyand fuzzy theory," Expert Syst. Appl., vol. 186, pp. 1–11, Dec. 2021, doi: https://doi.org/10.1016/j.eswa.2021.115812.
- [61] Y. Liu, "Understanding of Internal Clustering Validation Measures," IEEE Int. Conf. on Data Mining, pp. 911-916, Dec. 2010, doi: 10.1109/ICDM.2010.35.
- [62] B. Powell, "How I learned to stop worrying and love the curse of dimensionality: an appraisal of cluster validation in highdimensional spaces," Jan. 2022, [Online]. Available at: https://doi.org/10.48550/arXiv.2201.05214.
- [63] B. Desgraupes, "Clustering Indices," Nov. 2017, [Online]. Available at: https://cran.rproject.org/web/packages/clusterCrit/vignettes/clusterCrit.pdf.
- [64] E. Rendon, I. Abundez, A. Arizmendi, and E. Quiroz, "Internal versus External cluster validation indexes," Int. J. of Comput., Commun., and Control, vol. 5, pp. 27-34, Jan. 2011, doi: https://dl.acm.org/doi/10.5555/1959666.1959695.
- [65] Y. Kossale, M. Airaj and A. Darouichi, "Mode Collapse in Generative Adversarial Networks: An Overview," 2022 8th Int. Conf. on Optim. and Appl. (ICOA), Oct. 2022, pp. 1-6, doi: 10.1109/ICOA55659.2022.9934291.
- [66] N. Mehdiyev, L. Mayer, J. Lahann, and P. Fettke, "Deep learning-based clustering of processes and their visual exploration: An industry 4.0 use case for small, medium-sized enterprises," Expert Syst., pp. 1-24, Sep. 2022, doi: https://doi.org/10.1111/exsy.13139.
- [67] M. Klas and A. Vollmer, "Uncertainty in Machine Learning Applications: A Practice-Driven Classification of Uncertainty," Int. Conf. on Comput. Safety, Reliability, and Security (SAFECOMP), Aug. 2018, pp. 431-438, doi: 10.1007/978-3-319-99229-7\_36.