# **Financial Business Cloud for High-Frequency Trading**

Arden Agopyan Software Group IBM Central & Eastern Europe Istanbul, TURKEY arden@tr.ibm.com Emrah Şener Center for Computational Finance Özyeğin University Istanbul, TURKEY emrah.sener@ozyegin.edu.tr Ali Beklen Software Group IBM Turkey Istanbul, TURKEY alibek@tr.ibm.com

*Abstract* — This paper defines a new business cloud model to create an efficient high-frequency trading platform. Highfrequency trading systems, built to analyze trends in tick-bytick financial data and thus to inform buying and selling decisions, imply speed and computing power. They also require high availability and scalability of back-end systems which require high cost investments. The defined model uses cloud computing architecture to fulfill these requirements, boosting availability and scalability while reducing costs and raising profitability. It incorporates data collection, analytics, trading, and risk management modules in the same cloud, all of which are the main components of a highfrequency trading platform.

#### Keywords — high-frequency trading; cloud computing; financial business cloud;

#### I. INTRODUCTION

Financial markets are broad and complex systems in which market players interact with each other to determine the prices of different assets.

Advances and innovations in computer technologies have changed the nature of trading in financial markets. As a result of these innovations, transmission and execution of orders are now faster than ever, while the holding periods required for investments are compressed. For this reason a new investment discipline, high-frequency trading, was born [1].

In very broad terms, high-frequency trading refers to analyzing trends in tick-by-tick data and basing buying and selling decisions on it.

Exchanges supporting high-speed low-latency information exchange have facilitated the emergence of high-frequency trading in the markets. In 2009, in the United States, high-frequency equity trading was 61% of equity share volume and generated \$8 billion per year [2]. Again in the United States, high-frequency trading also accounted for up to 40% of trading volume in futures, up to 20% in options, and 10% in foreign exchange [3]. It has already become popular in Europe and is also manifesting itself in some emerging markets, like Latin America and Brazil [3]. It is estimated that about 30% of Japanese equity trading is high-frequency [3]. This compares with up to 10% in all of Asia, up to 10% in Brazil, about 20% in Canada, and up to 40% in Europe [3].

High-frequency trading platforms incorporate trading, data collection, analytics, and run-time risk management modules to create systems which search for signals in markets, such as price changes and movements in rates. This helps to spot trends before other investors can blink. Then finally orders and strategies are executed or changed within milliseconds on the exchanges. The trading module hosts trading algorithms built on top of the statistical models and executes orders on electronic execution platforms like exchanges. The data collection module collects tick-by-tick data from data providers and feeds trading and analytics modules. This data can also be exported to external data analysis tools. The analytics module is used to analyze historical financial data, to generate automated reports and to help creating new trading algorithms. Finally, the run-time risk management module is responsible for maintaining the whole system within pre-specified behavioral and profit and loss boundaries. These modules can be accessed via web and rich mobile applications which enhance management capabilities and increase the speed of user interactivity and control.

High-frequency trading systems imply speed, as highfrequency trades are done in milliseconds, and also require high availability and readiness to trade at anytime. The speed of execution is secured by powerful hardware and co-location of the systems with the electronic execution platforms to minimize the network latency [1, 4]. High availability is achieved by adding more resources to the system and by clustering the datacenters. All of these necessitate high cost investments.

Cloud computing refers to both the applications delivered as services with Software as a Service (SaaS) model over the Internet, and the hardware and systems software in the datacenters that provide those services [5]. A cloud is the ensemble of applications delivered as services and datacenter hardware, software and networking.

From the cloud user and consumer perspective, in the cloud, computing resources are available on demand from anywhere via the Internet and are capable of scaling up or down with near instant availability. This eliminates the need for forward planning forecasts for new resources [6]. Users can pay for use of computing resources as needed (e.g., processors by the hour and storage by the day) and

release them as needed, thereby rewarding conservation by letting machines and storage go when they are no longer useful [5]. The cost impact of over-provisioning and under-provisioning is eliminated [6] and consumers no longer need to invest heavily or encounter difficulties in building and maintaining complex IT infrastructures [7]. Cost elements like power, cooling, and datacenter hardware and software are eliminated, as well as labor and operations costs associated with these. Using computing as a utility [6] with infinite and near instant availability and low entry costs gives enterprises the opportunity to concentrate on business rather than IT in order to enter and exploit new markets. There is also no cost for unexpectedly scaling down (disposing of temporarily underutilized equipment), for example due to a business slowdown [5]. In our world, where estimates of server utilization in datacenters range from 5% to 20% [5], elastic provisioning to scale up and down to actual demand creates a new way for enterprises to scale their IT to enable business to expand [6].

In cloud computing, business process as a service is a new model for sharing best practices and business processes among cloud clients and partners in the value chain [8]. A business cloud covers all scenarios of business process as a service in the cloud computing environment [8].

This paper presents a financial business cloud model for high-frequency trading to create an efficient trading platform and IT infrastructure using cloud computing architecture for financial institutions. In this model, trading, data collection, analytics, and run-time risk management modules are deployed to the cloud. An Enterprise Service Bus, a standard-based integration platform [9], integrates these modules and handles routing, data transformations, mediations and messaging between them. Cloud Manager is responsible for essential tasks like policy management, account management, authorization & access, security, application management, scheduling, routing, monitoring, auditing, billing and metering [8]. It exposes modules as high availability financial cloud services accessible from anywhere in the world via the Internet. The whole cloud is co-located in datacenters close to the electronic execution platforms to avoid data movement costs and network latency, and to assure the speed of execution [4, 5].

Cloud computing is a unique opportunity for batchprocessing and analytics jobs which analyze terabytes of data and take hours to finish, as well as automated tasks responsible for responding as quickly as possible to realtime information [5]. As these are essential jobs in highfrequency trading operations, and require high computing power, high-frequency trading platforms are ideal candidates for cloud computing.

Total cost of ownership can be reduced by using highfrequency trading platforms as financial business clouds instead of deploying capital intensive on-premise infrastructure. Adopting this model reduces the IT dependence of high-frequency trading while increasing profitability. Existing systems can be designed to exist in a cloud, as portability can be achieved while moving to cloud environments [10].

Cloud computing gives financial institutions the opportunity to outsource their IT infrastructure and operations, and to concentrate on business rather than IT. It also helps to reduce their operational risk and risk management costs because availability and service delivery are assured by cloud providers via Service Level Agreements (SLAs) [7]. Cloud computing has a big future for high-frequency trading clients, and can be used increasingly to allow firms to implement strategies that previously might have been considered too short-term to justify implementation [11].

Section 2 of this paper, presents work related to this subject. Section 3 discusses why high-frequency trading requires the adoption of cloud computing as Information Technology (IT) infrastructure. This section also includes the reference component architecture of a contemporary on-premise high-frequency trading platform. Section 4 reveals the proposed model with a case study which helped to determine the requirements of the model. Section 5 presents the conclusion and future work.

### II. RELATED WORK

There are many published studies to assist in understanding high-frequency trading and cloud computing individually. Irene Aldridge published a book exploring various aspects of high-frequency trading [1], and references [5, 6, 7, 8] are valuable studies on cloud computing. Regarding financial cloud applications, V. Chang, G. Wills and D. De Roure proposed the Financial Cloud Framework [10]. This study demonstrates how portability, speed, accuracy and reliability can be achieved while moving financial modeling from desktop to cloud environments.

This study proposes a financial business cloud model and addresses high-frequency trading. It proposes cloud reference architecture for efficient high-frequency operations.

# III. HIGH-FREQUENCY TRADING AND CLOUD COMPUTING

This section examines why high-frequency trading requires the adoption of cloud computing as IT infrastructure. The reference component architecture of a contemporary on-premise high-frequency trading platform is also presented.

# A. High-Frequency Trading

In time, masters of physics and statistics, quants, gave birth to quantitative trading. This is a new trading style using innovative and advanced mathematical trading models which make portfolio allocation decisions based on scientific principles. The objective of high-frequency trading is to run the quant model (the model developed after quantitative analysis) faster, and to capture the gain from the market, as high-frequency generation of orders leaves very little time for traders to make subjective nonquantitative decisions and input them into the system.

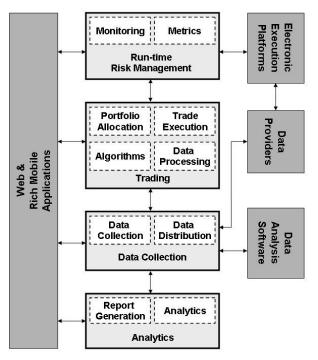


Figure 1. Reference component architecture of a contemporary onpremise high-frequency trading platform.

Many high-frequency traders collect tiny gains, often measured in pennies, on short-term market gyrations [12]. They look for temporary "inefficiencies" in the market and trade in ways that can make them money before the brief distortions go away [12].

The need for speed, to make and execute trading decisions and strategies, requires investment in fast computers. These strategies are established by designing algorithms including generation of high-frequency trading signals and optimization of trading execution decisions. The need to be ready to trade at anytime requires high availability of the trading and execution systems. This high availability is assured by adding more resources to the system and by clustering the datacenters. With all of these aspects, high-frequency trading operations are IT dependent.

This IT dependence of high-frequency trading generates two drawbacks from a cost perspective:

- Profitability: Trading itself already entails a transaction cost, and high-frequency trading generates a large number of transactions, leading to exorbitant trading costs. As high-frequency traders look for tiny gains, the combination of trading and IT infrastructure costs reduces profitability.
- Lead time to deploy trading algorithms and strategies: Implementing high-frequency trading platforms to deploy algorithms and strategies created by quants and traders requires experienced IT labor and this adds another layer to the operation, costing time and money.

### B. Contemporary High-Frequency Trading Platforms

Contemporary high-frequency trading platforms incorporate trading, data collection, analytics, and run-time risk management modules. They may also be accessed via web and rich mobile applications to provide user control and enhanced management capabilities.

Figure 1 shows the reference component architecture of a contemporary on-premise high-frequency trading platform. In this architecture:

- The trading module incorporates optimal execution algorithms to achieve the best execution within a given time interval, and the sizing of orders into optimal lots while scanning multiple public and private marketplaces simultaneously. These algorithms are generally academic researches and proprietary extensions which are coded and embedded into the software. This module accepts and processes data from data providers via the data collection module and real-time data coming from exchanges. It generates portfolio allocation and trade signals, and records profit and loss while automating trading operations.
- The data collection module is responsible for collecting real-time and historical financial data coming from data providers. High-frequency financial data are observations on financial variables taken daily, or on a finer time scale, and this time stamped transaction-by-transaction data is called tick-by-tick data [11]. Data providers (or aggregators) are companies who generally provide 24-hour financial news and information including this high-frequency real-time and historical price data, financial data, trading news and analyst coverage, as well as general news. Collected tickby-tick data and financial news in machine readable format are distributed to trading and analytics modules to feed trading algorithms, to support decision making processes, and to generate reports. This data can be exported to external data analysis software to be used in algorithmic research.
- The analytics module is responsible for automated report generation from historical financial data as well as providing multi-dimensional analytics.
- The run-time risk management module ensures that the system stays within pre-specified behavioral and profit and loss bounds using predefined metrics. Such applications may also be known as system-monitoring and fault-tolerance software [1].
- The electronic execution platform is the exchange or market facilitating electronic trading (preferably in high-speed and low-latency) which is a must for high-frequency trading operations. Platform independent high-frequency systems can connect to multiple electronic execution platforms. Intermediary languages like Financial Information

eXchange (FIX), a special sequence of codes optimized for the exchange of financial trading data, helps organizations to change the trading routing from one executing platform to another, or to several platforms simultaneously [13].

• Web and rich mobile applications are channels developed to enhance management capabilities, and increase the speed of user interactivity and control. They may also incorporate modules under the same interface to create a single point of control.

Modules can be developed in-house, or alternatively proprietary software sold by major software vendors can be used. Modules are deployed on-premise following high investments in expensive datacenters including hardware, software and network connectivity [5]. Generally, each module is deployed on-premise to separate hardware with very low or no virtualization. They interact with each other independently with different communication protocols and data types. Development, deployment, operation and maintenance of these systems require experienced IT labor which is expensive and drives costs upwards.

# C. Cloud Computing as Infrastructure for High-Frequency Trading

The adoption of cloud computing as infrastructure for high-frequency trading addresses the IT dependency of high-frequency trading platforms as follows:

- Investing in building and maintaining complex IT infrastructure is no longer necessary. Computing resources are billed on a usage basis.
- Computing resources are infinitely available on demand from anywhere via the Internet.
- The cloud provider is responsible for maintaining and operating the IT infrastructure.

Most of the tasks in high-frequency trading operations are automated based on algorithms. The whole system is responsible for responding as quickly as possible to realtime information coming from markets. Cloud computing provides the availability, speed and computing power required for these automated operations.

High-frequency trading operations include batchprocessing and analytics jobs requiring high computing power. Cloud computing provides a unique opportunity in this regard [5].

Total cost of ownership can be reduced by adopting cloud computing as a high-frequency trading infrastructure instead of deploying capital intensive on-premise infrastructure. Buyers can move from a capital expenditure (CAPEX) model to an operational expenditure (OPEX) one by purchasing the use of the service, rather than having to own and manage the assets of that service [6]. Adopting this model reduces the IT dependency of highfrequency trading while increasing profitability.

Nowadays, trading firms and hedge funds are already outsourcing their accounting and back-office operations. Cloud computing gives financial institutions the opportunity to outsource their IT infrastructure and operations, and concentrate on business rather than IT. It also helps to reduce their operational risk and risk management costs because availability and service delivery are assured by cloud providers via SLAs [7]. As high-frequency trading operations are already running in many countries, this model will facilitate the entry of other participants to the market at a low entry cost. Cloud computing has a big future for high-frequency trading clients and can be used increasingly to allow firms to implement strategies that previously might have been considered too short-term to justify implementation [11].

# IV. FINANCIAL BUSINESS CLOUD FOR HIGH-FREQUENCY TRADING (FBC-HFT)

This section presents the Financial Business Cloud for High-Frequency Trading (FBC-HFT) to create an efficient trading platform and IT infrastructure for financial institutions using cloud computing architecture. A case study which helped determine the requirements of FBC-HFT is also exposed in this section.

# A. A Case Study to Determine Requirements of FBC-HFT

Implementation of a high-frequency trading platform consists of many components such as identified statistical models, coded algorithms using these models to analyze and clean the tick data, installations of hardware and software, and connections with exchanges and data providers as well as whole risk management structure of the platform. The objective of this case study is to analyze historical high-frequency foreign exchange data extracted from Bloomberg [14] to determine the main requirements of FBC-HFT for the data analysis phase, which is the most critical part of the operation. Implementation of other components required to build a complete high-frequency trading platform is subject to future work.

High-frequency TRY/USD currency data between September 12th 2009 and March 27th 2010 are used for this application.

Extracted data are already ordered, filtered and cleaned by Bloomberg, so no further cleansing required (data cleansing may be required for different types of data from different providers). Business week restrictions are not applied to the data as the analysis is not region specific.

Intervals of one minute, five minutes, ten minutes, thirty minutes, one hour, six hours, twelve hours and daily tick data for closing trade prices are extracted and the time series created from these data sets have following fields:

- A timestamp (ex: 12.09.2009 09:00)
- Last trade price (ex: 1.484)
- A financial security identification code (ex: TRYUSD)

Last trade prices are not meaningful in isolation, so calculation of return series (R) from these data sets is required. Returns are expressed as percentages and are calculated using the following formula:

$$R = \ln \left(\frac{P_t}{P_{t-1}}\right) \tag{1}$$

All analysis and experiments are done using these calculated return series data sets.

All experiments include the following analysis for one minute, five minutes, ten minutes, thirty minutes, one hour, six hours, twelve hours and daily tick data:

- Basic descriptive statistics (including mean, standard deviation, sample variance, kurtosis and skewness)
- Histogram for the frequency of return percentages (to graphically interpret skewness and kurtosis)

A graph of changes in kurtosis of all time series is generated to show kurtosis' behavior. In the case of one minute and daily tick data, Augmented Dickey-Fuller test for unit root testing (test for stationarity), and correlograms to check the auto-correlation function, are calculated.

Generated basic descriptive statistics and histograms for one minute data are shown in Table 1 and in Figure 3 respectively.

This case study presents an essential part of high-frequency trading operations which includes:

- Extraction of the data from data providers,
- Conversion and manipulation of the data for different analysis software and tools,
- Routing the data to the tools.
- Analyzing the data for high-frequency characteristics and decision-making based on this analysis.

Regarding this case study, the following outputs are observed:

- Development of data conversions and transformations is time consuming and hampers the implementation.
- There is a need for integration between different tools and systems.
- Analyzing high-frequency data is computing power intensive.

These outputs show that the adoption of cloud computing can address the computing power need. An Enterprise Service Bus (ESB), is a standards-based integration platform combining messaging, web services, data transformation and intelligent routing in a highly distributed, event driven Service Oriented Architecture [9], that can facilitate the development of data transformation and the integration of different systems.

# B. The Model

The proposed reference model in this paper incorporates high-frequency trading modules in short running; routing, data and protocol conversion based processes and reveals them as a business cloud.

Figure 2 shows the reference component architecture of the proposed Financial Business Cloud for High-Frequency Trading.

In this architecture, trading, data collection, analytics, and run-time risk management modules are deployed to the cloud. Existing systems can be designed to exist in a cloud as portability can be secured while moving to cloud environments [10]. Their functionalities and roles in the operation are the same as in contemporary high-frequency trading platforms. However, the integration of these modules, routing and data, and protocol conversions between them, are now handled with an ESB. Modules provide standardized interfaces to be accessed and managed in the cloud.

Cloud Manager (CM) is the common management system which also manages request and response flows in the cloud. CM is directly connected to electronic execution platforms and data providers. Modules which need interaction with electronic execution platforms and data providers use CM to access outside the cloud. All routing, data and protocol transformations, mediations and messaging between modules and CM are done via ESB. This provides flexibility and standardized integration of the system components.

CM provides web and rich mobile application channels as single points of control for the cloud, boosting the speed of user interactivity and control. Data for external data analysis software can be exported via Cloud Manager.

CM is also responsible for cloud specific management tasks:

- Account management for cloud users and consumers.
- Authorization and access control of users for modules and resources.

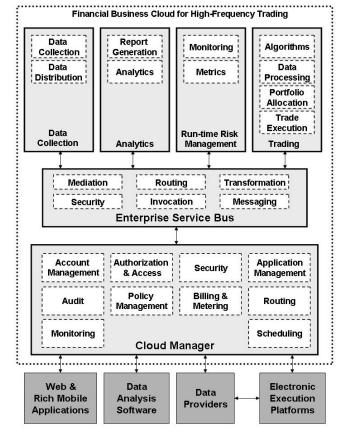


Figure 2. Reference component architecture of Financial Business Cloud for High-Frequency Trading.

- Scheduling of jobs and tasks as well as selecting and provisioning suitable resources in the cloud.
- Routing of incoming requests from outside the cloud to the ESB to run associated processes, and vice versa.
- Application management for deployed applications (modules) including application specific configurations.
- Policy management for cloud resources and configuration of SLAs guaranteeing service availability and delivery.
- Monitoring of the entire cloud including users, tasks, processes, modules and resources.
- Security of the cloud.
- Providing audit records of the cloud.
- Metering, usage-based billing and billing management.

The whole cloud is co-located in datacenters close to the electronic execution platforms to avoid data movement costs and network latency, and to assure speed of execution [4, 5].

The Financial Business Cloud for High-Frequency Trading is a model to adopt cloud computing as an IT infrastructure for financial institutions running highfrequency operations. It brings the benefits of cloud computing to high-frequency trading and addresses business specific issues explained in the previous sections.

### V. CONCLUSION AND FUTURE WORK

This paper presents a new business cloud model to create an efficient high-frequency trading platform. Current drawbacks and needs of high-frequency trading are addressed by the proposed reference model.

Future research and work on this study will implement a complete real life scenario of this reference model to test performance benefits and the efficiency of the system, from both cloud consumer and cloud provider perspectives. The implementation and development of each component of the proposed model, and the development of security and management approaches are also subject to future work.

#### REFERENCES

- [1] I. Aldridge, High-Frequency Trading. New Jersey: Wiley, 2010.
- [2] L. Tabb, R. Iati, and A. Sussman, "US Equity High Frequency Trading: Strategies, Sizing and Market Structure", 2009, Report by TABB Group.
- [3] Internet: High-frequency trading surges across the globe. Available on WWW at URL: http://www.dnaindia.com/money/report\_highfrequency-trading-surges-across-the-globe\_1319167 (Last access date: June 2010).
- [4] Internet: High-frequency trading. Available on WWW at URL:http://www.vimeo.com/6056298 (Last access date: June 2010).
- [5] M. Armbrust et al., "Above the Clouds: A Berkeley View of Cloud Computing", Technical Report, 2009. Electrical Engineering and Computer Sciences, University of California at Berkeley, February 2009.
- [6] M. Skilton et al., "Building Return on Investment from Cloud Computing", White Paper, The Open Group, April 2010.

- [7] R. Buyyaa, C. S. Yeoa, S. Venugopala, J. Broberg, and I. Brandic, "Cloud computing and emerging IT platforms: Vision, hype, and reality for delivering computing as the 5th utility", Future Generation Computer Systems, December 2008.
- [8] L. Zhang and Q. Zhou, "CCOA: Cloud Computing Open Architecture", IEEE International Conference on Web Services, 2009
- [9] D. A. Chappell, Enterprise Service Bus, O'Reilly Media, June 2004, p.1.
- [10] V. Chang, G. Wills, and D. De Roure, "Towards Financial Cloud Framework - Modelling and Benchmarking of Financial Assets in Public and Private Clouds", University of Southampton.
- [11] Internet: New wave of high-frequency traders to target European markets. Available on WWW at URL:http://www.thetradenews.com/node/4395 (Last access date: June 2010).
- [12] Internet: What's Behind High-Frequency Trading. Available on WWW at URL: http://online.wsj.com/article/SB124908601669298293.html (Last access date: June 2010).
- [13] Internet: What is FIX? Available on WWW at URL: http://www.fixprotocol.org/what-is-fix.shtml (Last access date: June 2010).
- [14] Internet: Bloomberg Business & Financial News, Breaking News Headlines. Available on WWW at URL: http://www.bloomberg.com (Last access date: August 2010).

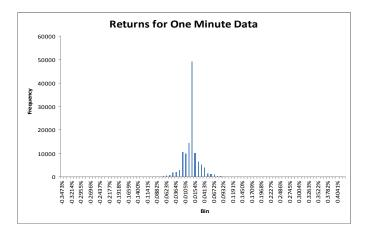


Figure 3. Histogram of returns for one minute data.

 TABLE I.
 BASIC DESCRIPTIVE STATISTICS FOR ONE MINUTE

DATA	
Mean	4.73023E-07
Standard Error	8.1594E-07
Median	0
Standard Deviation	0.000287753
Sample Variance	8.28017E-08
Kurtosis	265.2351796
Skewness	-2.318022932
Range	0.030399821
Minimum	-0.019277394
Maximum	0.011122428
Sum	0.058830806
Count	124372
Largest(1)	0.011122428
Smallest(1)	-0.019277394
Confidence Level(95,0%)	1.59923E-06