

SERVICE COMPUTATION 2022

The Fourteenth International Conferences on Advanced Service Computing

ISBN: 978-1-61208-947-8

April 24 - 28, 2022

Barcelona, Spain

SERVICE COMPUTATION 2022 Editors

Petre Dini, IARIA, USA

SERVICE COMPUTATION 2022

Forward

The Fourteenth International Conferences on Advanced Service Computing (SERVICE COMPUTATION 2022), held on April 24 - 28, 2022, continued a series of events targeting computation on different facets.

The ubiquity and pervasiveness of services, as well as their capability to be context-aware with (self-) adaptive capacities posse challenging tasks for services orchestration, integration, and integration. Some services might require energy optimization, some might require special QoS guarantee in a Web-environment, while others a certain level of trust. The advent of Web Services raised the issues of self-announcement, dynamic service composition, and third party recommenders. Society and business services rely more and more on a combination of ubiquitous and pervasive services under certain constraints and with particular environmental limitations that require dynamic computation of feasibility, deployment and exploitation.

Similar to the previous edition, this event attracted excellent contributions and active participation from all over the world. We were very pleased to receive top quality contributions.

We take here the opportunity to warmly thank all the members of the SERVICE COMPUTATION 2022 technical program committee, as well as the numerous reviewers. The creation of a high quality conference program would not have been possible without their involvement. We also kindly thank all the authors that dedicated much of their time and effort to contribute to SERVICE COMPUTATION 2022. We truly believe that, thanks to all these efforts, the final conference program consisted of top quality contributions.

Also, this event could not have been a reality without the support of many individuals, organizations and sponsors. We also gratefully thank the members of the SERVICE COMPUTATION 2022 organizing committee for their help in handling the logistics and for their work that made this professional meeting a success.

We hope SERVICE COMPUTATION 2022 was a successful international forum for the exchange of ideas and results between academia and industry and to promote further progress in the area of computation. We also hope that Barcelona provided a pleasant environment during the conference and everyone saved some time to enjoy the historic charm of the city.

SERVICE COMPUTATION 2022 Steering Committee

Paul Humphreys, Ulster Business School/University of Ulster, UK Arne Koschel, Hochschule Hannover, Germany Annett Laube, Bern University of Applied Sciences (BUAS), Switzerland Eugen Borcoci, University "Politehnica" of Bucharest, Romania Andreas Hausotter, Hochschule Hannover - University of Applied Sciences and Arts, Hannover, Germany Ozgu Can, Ege University, Turkey

SERVICE COMPUTATION 2022 Publicity Chair

Lorena Parra, Universitat Politecnica de Valencia, Spain Javier Rocher, Universitat Politècnica de València, Spain

SERVICE COMPUTATION 2022

Committee

SERVICE COMPUTATION 2022 Steering Committee

Paul Humphreys, Ulster Business School/University of Ulster, UK Arne Koschel, Hochschule Hannover, Germany Annett Laube, Bern University of Applied Sciences (BUAS), Switzerland Eugen Borcoci, University "Politehnica" of Bucharest, Romania Andreas Hausotter, Hochschule Hannover - University of Applied Sciences and Arts, Hannover, Germany Ozgu Can, Ege University, Turkey

SERVICE COMPUTATION 2022 Publicity Chairs

Lorena Parra, Universitat Politecnica de Valencia, Spain Javier Rocher, Universitat Politècnica de València, Spain

SERVICE COMPUTATION 2022 Technical Program Committee

Jocelyn Aubert, Luxembourg Institute of Science and Technology (LIST), Luxembourg Carlos Becker Westphall, Federal University of Santa Catarina, Brazil Eugen Borcoci, University "Politehnica" of Bucharest, Romania Uwe Breitenbücher, University of Stuttgart, Germany Antonio Brogi, University of Pisa, Italy Isaac Caicedo-Castro, Universidad de Córdoba, Colombia Ozgu Can, Ege University, Turkey Rong N. Chang, IBM T.J. Watson Research Center, USA Dickson Chiu, The University of Hong Kong, Hong Kong Leandro Dias da Silva, Universidade Federal de Alagoas, Brazil Erdogan Dogdu, Angelo State University, USA Monica Dragoicea, University Politehnica of Bucharest, Romania Xinsong Du, University of Florida, USA Sebastian Floerecke, University of Passau, Germany Sören Frey, Daimler TSS GmbH, Germany Steffen Fries, Siemens Corporate Technology - Munich, Germany Somchart Fugkeaw, Sirindhorn International Institute of Technology | Thammasat University, Thailand Katja Gilly, Miguel Hernandez University, Spain Victor Govindaswamy, Concordia University - Chicago, USA Maki Habib, The American University in Cairo, Egypt Andreas Hausotter, Hochschule Hannover - University of Applied Sciences and Arts, Germany Bernhard Hollunder, Hochschule Furtwangen University - Furtwangen, Germany Wladyslaw Homenda, Warsaw University of Technology, Poland Tzung-Pei Hong, National University of Kaohsiung, Taiwan Wei-Chiang Hong, School of Computer Science and Technology - Jiangsu Normal University, China

Paul Humphreys, Ulster University, UK Emilio Insfran, Universitat Politecnica de Valencia, Spain Maria João Ferreira, Universidade Portucalense, Portugal Yu Kaneko, Toshiba Corporation, Japan Hyunsung Kim, Kyungil University, Korea Alexander Kipp, Robert Bosch GmbH, Germany Christos Kloukinas, City, University of London, UK Arne Koschel, Hochschule Hannover - University of Applied Sciences and Arts, Germany Annett Laube, Bern University of Applied Sciences (BUAS), Switzerland Wen-Tin Lee, National Kaohsiung Normal University, Taiwan Mohamed Lehsaini, University of Tlemcen, Algeria Robin Lichtenthäler, University of Bamberg, Germany Cho-Chin Lin, National Ilan University, Taiwan Mark Little, Red Hat, UK Xiaodong Liu, Edinburgh Napier University, UK Michele Melchiori, Università degli Studi di Brescia, Italy Fanchao Meng, University of Virginia, USA Philippe Merle, Inria, France Giovanni Meroni, Politecnico di Milano, Italy Naouel Moha, Université du Québec à Montréal, Canada Fernando Moreira, Universidade Portucalense, Portugal Felipe Adrian Moreno Vera, Universidad Nacional de Ingeniería, Peru Sotiris Moschoyiannis, University of Surrey, UK Gero Mühl, Universitaet Rostock, Germany Artur Niewiadomski, Siedlce University of Natural Sciences and Humanities, Poland Miguel Nuñez del Prado Cortez, Universidad de Ingeniería y Tecnologia (UTEC), Peru Matthias Olzmann, noventum consulting GmbH - Münster, Germany Ali Ouni, Ecole de Technologie Superieure, Montreal, Canada Agostino Poggi, Università degli Studi di Parma, Italy Jan Porekar, SETCCE, Slovenia Thomas M. Prinz, Friedrich Schiller University Jena, Germany Joao F. Proenca, University of Porto / University of Lisbon, Portugal Teresa Proença, Porto University, Portugal Arunmoezhi Ramachandran, Tableau Software, Palo Alto, USA José Raúl Romero, University of Córdoba, Spain Christoph Reich, Hochschule Furtwangen University, Germany Sashko Ristov, University of Innsbruck, Austria António Miguel Rosado da Cruz, Politechnic Institute of Viana do Castelo, Portugal Michele Ruta, Technical University of Bari, Italy Marek Rychly, Brno University of Technology, Czech Republic Ulf Schreier, Furtwangen University, Germany Frank Schulz, SAP Research Karlsruhe, Germany Wael Sellami, Higher Institute of Computer Sciences of Mahdia - ReDCAD laboratory, Tunisia T. H. Akila S. Siriweera, University of Aizu, Japan Jacopo Soldani, University of Pisa, Italy Masakazu Soshi, Hiroshima City University, Japan Ermo Täks, Taltech, Estonia Orazio Tomarchio, University of Catania, Italy

Juan Manuel Vara, Universidad Rey Juan Carlos, Spain Sirje Virkus, Tallinn University, Estonia Yong Wang, Dakota State University, USA Hironori Washizaki, Waseda University, Japan Mandy Weißbach, Martin Luther University of Halle-Wittenberg, Germany Michael Zapf, Technische Hochschule Nürnberg Georg Simon Ohm, Germany Sherali Zeadally, University of Kentucky, USA Wolf Zimmermann, Martin Luther University Halle-Wittenberg, Germany

Copyright Information

For your reference, this is the text governing the copyright release for material published by IARIA.

The copyright release is a transfer of publication rights, which allows IARIA and its partners to drive the dissemination of the published material. This allows IARIA to give articles increased visibility via distribution, inclusion in libraries, and arrangements for submission to indexes.

I, the undersigned, declare that the article is original, and that I represent the authors of this article in the copyright release matters. If this work has been done as work-for-hire, I have obtained all necessary clearances to execute a copyright release. I hereby irrevocably transfer exclusive copyright for this material to IARIA. I give IARIA permission or reproduce the work in any media format such as, but not limited to, print, digital, or electronic. I give IARIA permission to distribute the materials without restriction to any institutions or individuals. I give IARIA permission to submit the work for inclusion in article repositories as IARIA sees fit.

I, the undersigned, declare that to the best of my knowledge, the article is does not contain libelous or otherwise unlawful contents or invading the right of privacy or infringing on a proprietary right.

Following the copyright release, any circulated version of the article must bear the copyright notice and any header and footer information that IARIA applies to the published article.

IARIA grants royalty-free permission to the authors to disseminate the work, under the above provisions, for any academic, commercial, or industrial use. IARIA grants royalty-free permission to any individuals or institutions to make the article available electronically, online, or in print.

IARIA acknowledges that rights to any algorithm, process, procedure, apparatus, or articles of manufacture remain with the authors and their employers.

I, the undersigned, understand that IARIA will not be liable, in contract, tort (including, without limitation, negligence), pre-contract or other representations (other than fraudulent misrepresentations) or otherwise in connection with the publication of my work.

Exception to the above is made for work-for-hire performed while employed by the government. In that case, copyright to the material remains with the said government. The rightful owners (authors and government entity) grant unlimited and unrestricted permission to IARIA, IARIA's contractors, and IARIA's partners to further distribute the work.

Table of Contents

Towards the Implementation of Workflows in a Microservices Architecture for Insurance Companies - The Coexistence of Orchestration and Choreography Arne Koschel, Andreas Hausotter, Robin Buchta, Christin Schulze, Pascal Niemann, and Christopher Rust	1
The Need of Security Inside a Microservices Architecture in the Insurance Industry Arne Koschel, Andreas Hausotter, Robin Buchta, Pascal Niemann, Christin Schulze, Christopher Rust, and Alexander Grunewald	6

Towards the Implementation of Workflows in a Microservices Architecture for Insurance Companies

The Coexistence of Orchestration and Choreography

Arne Koschel Andreas Hausotter Robin Buchta Hochschule Hannover University of Applied Sciences & Arts Hannover Faculty IV, Department of Computer Science Hannover, Germany Email: arne.koschel@hs-hannover.de Christin Schulze Pascal Niemann Christopher Rust Hochschule Hannover University of Applied Sciences & Arts Hannover Faculty IV, Department of Computer Science Hannover, Germany Email: andreas.hausotter@hs-hannover.de

Abstract—To avoid the shortcomings of traditional monolithic applications, the Microservices Architecture (MSA) style plays an increasingly important role in providing business services. This is true even for the more conventional insurance industry with its highly heterogeneous application landscape and sophisticated cross-domain business processes. Therefore, the question arises of how workflows can be implemented to grant the required flexibility and agility and, on the other hand, to exploit the potential of the MSA style. In this article, we present two different approaches – orchestration and choreography. Using an application scenario from the insurance domain, both concepts are discussed. We introduce a pattern that outlines the mapping of a workflow to a choreography.

Keywords—Workflow; Orchestration; Choreography; Insurance Industry; Microservices Architecture; SOA.

I. INTRODUCTION

Multi-step business processes and business workflows are typical for insurance companies; see, for example, the reference architecture for German insurance companies (VAA) [1]. They are complemented by general regulations, such as the European GDPR [2], as well as insurance-specific laws and rules regarding, for example, financial regulations, data protection, and security [3].

Over time, several technologies from monolithic mainframe applications, functional decomposition-based software, traditional Service-Oriented Architectures (SOAs), which often utilize some kind of Enterprise Service Bus (ESB), Business Process and Workflow Management Systems (BPMS, WfMS) for orchestration, and 3rd party software, such as SAP software, were and are used together in insurance business applications, which implement their business processes.

Recently, the MSA style and cloud computing joined the field. Taking all those typical cornerstones from (over time grown) insurances into account, the ultimate goal of our currently ongoing research [4] is to develop a "Microservice Reference Architecture for Insurance Companies (RaMicsV)" jointly with partner companies from the insurance domain.

Placed within our work on RaMicsV is the question: "how to implement (insurance) business workflows using potentially several logical parts from RaMicsV, especially including microservices"?

While traditionally, for example, in SOAs, such workflows are mainly implemented using orchestration [5], the MSA style favors the more decoupled choreography for this purpose [6] [7]. Since RaMicsV aims to address the *combined usage* of more traditional approaches and microservices, the combination of choreography and orchestration naturally comes to mind. As evolution is a key demand for our business partners – they can and will not just "throw away" their existing application landscape – concepts such as orchestration and tools such as an ESB, whose use within MSA style architectures are both clearly disputable, have to be integrated reasonably well into our approach.

However, since only a few authors (see Section II) look at the *combination* of choreography and orchestration and especially do not take insurance domain specifics into account, this article contributes initial steps on this way. In particular, we contribute in the present article our ongoing work and intermediate results about:

- How to implement insurance company processes through workflows within a MSA style utilizing an application scenario.
- Mapping processes for distribution of (micro)services.
- Types and a discussion of pros and cons for workflow implementations, including:
 - Orchestration, which controls the workflow and explicitly maps the workflow;
 - Choreography, which maps the workflow implicitly and places responsibility and control into the services;
 - Technical means: For example, implementing an orchestration based on a BPMN [8] model is relatively

straightforward – but how is this realized with a choreography?

The remainder of this article is structured as follows: After discussing related work in Section II, we place our current work into our initial logical reference architecture from [4] in Section III. Next, Section IV shows core definitions of orchestration and choreography. Section V provides an application scenario (car insurance coverage) and compares orchestration and choreography. Resulting from this, we discovered some typical mapping patterns. As an intermediate result, Section VI presents one mapping pattern. Finally, Section VII summarizes our results and concludes with some outlook to future work.

II. RELATED WORK

The basis of our research builds on renowned authors in the scope of microservices, such as the foundational work from Newman [7] as well as Fowler and Lewis [9]. Within the design of our reference architecture, we benefit from various microservices patterns, for example, as they are discussed by Krause [10] and Richardson [6].

Directly related work to ours comes from authors, which deal with workflows in combination with microservices. In this context, it was important that the authors approach the combination of orchestration and choreography and not only examine their opposites.

One of the authors, who use orchestration and choreography frequently, is Ruecker [11] [12]. He recommends both approaches when implementing workflows and evaluates the right balance. Another author who evaluates the combination of both approaches is Chen [13]. He deals with the use and distinction of the two approaches and distinguishes between different use cases of their usage.

However, both authors do not address the core definitions, preferring to combine the approaches with other patterns. For this reason, we have tried to approach a core definition and present it in this article. We aim to develop patterns for the implementation of *choreography using BPMN* in order to achieve a clear realization with precise implementation rules. A first pattern is presented in this article as well.

As a further contribution, implementing the approaches is put into practice using an example business process from the insurance industry. For this purpose, we have chosen car insurance, one of the core products for German insurers. The authors Stadler and Gail [14] provide the basics for the process. Car insurance is mandatory for every car in Germany. For this reason, it is considered particularly important for attracting new customers. The elaboration refers to the VAA [1] and describes in detail what car insurance is all about and more.

III. SERVICE-BASED REFERENCE ARCHITECTURE FOR INSURANCE COMPANIES

This section will present our logical Microservice Reference Architecture for Insurance Companies (RaMicsV) as initially started in [4]. RaMicsV defines the setting for the architecture and the design of a microservices-based application of our industry partners. The application's architecture is out of scope, as it heavily depends on the specific functional requirements.

When designing RaMicsV, a wide range of restrictions and requirements given by the insurance company's IT management must be taken into account. Concerning this contribution, the most relevant are:

- Coexistence: Legacy applications, SOA, and microservices-based applications will be operated parallel for an extended transition period. This means that RaMicsV must provide approaches for integrating applications from different architecture paradigms.
- Business processes are critical elements in an insurance company's applications landscape. To keep their competitive edge, the enterprise must change their processes in a flexible and agile manner. RaMicsV must therefore provide suitable solutions to implement workflows while ensuring the required flexibility and agility.

Figure 1 depicts the building blocks of RaMicsV, which comprises layers, components, interfaces, and communication relationships. Components of the reference architecture are colored yellow; those out of scope are greyed out.

A component may be assigned to one of the following *responsibility areas*:

- **Presentation** includes components for connecting clients and external applications such as SOA services.
- **Business Logic & Data** contains the set of microservices to provide the desired application-specific behavior.
- Governance consists of components that contribute to meeting the IT governance requirements of our industrial partners.
- **Integration** contains system components to integrate microservices-based applications into the industrial partner's application landscape.
- **Operations** consist of system components to realize unified monitoring and logging, which encloses all systems of the application landscape.
- **Security** consists of components to provide the goals of information security, i.e., confidentiality, integrity, availability, privacy, authenticity & trustworthiness, non-repudiation, accountability and, audibility.

Components communicate via HTTP(S)—using a RESTful API, or message-based—using a Message-Oriented Middleware (MOM) or the ESB. The ESB is part of the *integration* responsibility area, which contains a message broker (see Figure 1).

In the next section, we will have a detailed look at the *Business Processes* component.

IV. ORCHESTRATION AND CHOREOGRAPHY

This section will present the core definitions of orchestration and choreography. The focus will be on the functional

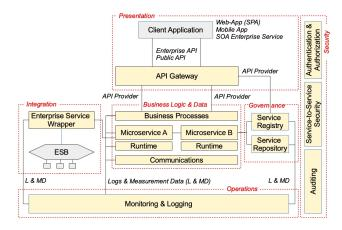


Figure 1. Building Blocks of the Logical Reference Architecture $\ensuremath{\mathsf{RaMicsV}}$

definitions, without reference to the insurance companies or a use case. Orchestration and choreography are often used in combination with other patterns. The coexistence of both is also possible [11]. The combination with other patterns and the coexistence of both will be evaluated in future work.

A. Orchestration

Orchestration is an often overloaded term, so Ruecker equates it with coordination [11], which captures the core definition well. Orchestration to implement a workflow simply describes the coordination of process steps. Such steps can include business services, technical services, or even user tasks [8]. Coordination is handled by a coordination unit or orchestrator. It is important to note that this is only a logical unit, i.e., it can be implemented in a distributed manner [15].

B. Choreography

Choreography follows a different approach. In contrast to orchestration, there exists no orchestrator [13]. Therefore, there is no explicit modeling and monitoring of a workflow. The workflow is implicitly mapped by the sequence of actions that the services perform. Consequently, the responsibility for adequately executing and processing the workflow lies with the services involved in a workflow [12].

Choreography is often combined with other patterns, for example, event-driven architecture [11]. Within our work here, we will focus only on the core definition. Consequently, we only look at the functional realization of a workflow with choreography, not (yet) focusing on technical details.

V. APPLICATION SCENARIO

This section discusses the creation of a sample process for our research. Its implementation is discussed based on orchestration as well as on choreography.

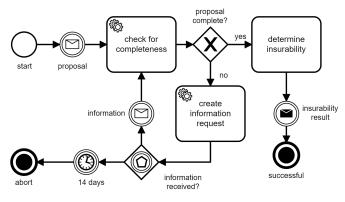


Figure 2. Insurance Application Process in BPMN

A. Process Creation and Development

We need a process at several points for our research within the RaMicsV context. As such, we have chosen a typical insurance product as an example, namely 'car insurance coverage.' Thus, we have developed an end-to-end process that extends from customer consultation to policy issuance. This process is based on [14] and has been evaluated through interviews with our project partners so that the theory developed is close to reality. As can be seen, this process contains only a subset of the available business process logic. This will be used as the basis for our research to evaluate the feasibility and identify challenges to build upon in future work. The process also refers to the (more generic) VAA use cases: review application, make application decision, obtain state information, provide contract relevant data, calculate base premium [1].

In various steps, we occasionally look at part aspects of the process so that the completeness is large enough to illustrate the concepts and small enough for it to be done efficiently.

The process starts with the receipt of a proposal from the customer and ends with sending the insurability result. This is visualized in Figure 2. Technically, the BPMN representation was created with Camunda Modeler [16].

After a proposal is received, it is reviewed for completeness. A case distinction follows. If the proposal is not complete, a complex event is triggered, which starts a 14-day countdown and waits for the missing documents to be received from the customer. The process instance terminates if the documents are not submitted within the time limit. The other path, used if the documents are complete, determines insurability.

B. Evaluating Implementation Strategies for an Insurance Application

The aforementioned process was used to evaluate the two implementation strategies (within the MSA style), and the strategies were applied separately. Relatively straight forward, we implemented the process using orchestration. However, only initial mapping and implementation approaches could be formulated for choreography, which somewhat opened a new field of (applied) research. 1) Implementation with Orchestration: As a start, our example process was modeled in Camunda Modeler [16] as a BPMN process, with services being implemented as external tasks. The communication happens asynchronously by listening to specific topics, which the services or the orchestrator sends. The services are created in JavaScript as mocks and contain only enough logic to trigger the next step.

The implementation consists of the process creation and the instantiation of individual services with an orchestrator. Camunda handles process flow and control.

2) Problems with Implementing a Choreography: Compared to orchestration, the choreography has no orchestrator that realizes elements such as BPMN decisions. In the introduced "Insurance Application" process (see Figure 2), the decision "proposal complete?" would not be taken by the orchestrator. This responsibility lies within the services that perform actions in the workflow. The decision must be taken *implicitly* by the choreography into the steps of the workflow.

There is a BPMN choreography notation called BPMN 2.0 Choreography, but it is insufficient for implementing tasks and interactions. It demonstrates the message traffic between two partitions and illustrates them complementing the BPMN [17]. So far, the notation only visualizes the choreography. Accordingly, there are no clear realization and implementation rules yet. These rules or patterns could better clarify which aspects and elements of the BPMN are to be converted and would help automate the transformation. The BPMN elements must be mapped to the choreography to realize workflows. For this reason, we decided to develop patterns to map the choreography better.

We decided to map a BPMN to choreography because it is an operational requirement of our project partners in the insurance domain. Other modeling types, e.g., a UML sequence diagram, could also realize and represent a choreography.

VI. CHOREOGRAPHY PATTERN

The first pattern we developed to map the BPMN elements to the choreography is called "Any problem becomes a service" (see Figure 3). At the core of this pattern, each BPMN element that an orchestrator would adopt, becomes its own new service. In this case, the new services are technical services (colored in Figure 3) that do not process any tasks of the actual workflow but simply support it. Figure 3 does not show a traditional BPMN. It is simply intended to visualize where which technical services support the workflow.

In the "Insurance Application" process, a new technical service named "decision/result check of completeness" would take the result of the completeness check and trigger the next service of the workflow based on the result. Other elements, such as checking whether information has arrived or the time limit expired, are also mapped to new technical services.

This first pattern is an ad hoc solution, which can be used for a quick and simple mapping to the choreography. Its core drawback is that it might result in many services

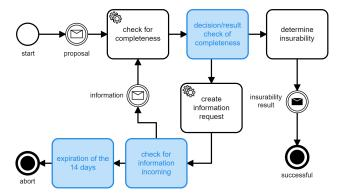


Figure 3. Visualization of the "Any Problem Becomes a Service"-Pattern

being added to the workflow, increasing complexity easily. However, the technical services within this pattern are not business capability services and are not included as part of the service development. They simply provide a way to map an existing BPMN to a choreography.

Future work of us will present and evaluate additional patterns. The use of "smart infrastructure" or the combination of orchestration and choreography by "small orchestrators" may represent possible patterns.

VII. CONCLUSION AND FUTURE WORK

Orchestration and choreography can map and implement workflows, such as workflow-based business processes, within software development that follows the MSA style. Several approaches are used to implement workflows. In principle, orchestration forms monitoring of the workflow, and choreography relies on the ownership of the services. Too much choreography might easily result in chaos. In contrast, too much orchestration might lead to a monolithic system. Applying both approaches can be a suitable solution for implementing workflows based on this assessment.

In future work, we will evaluate which approach should be used in an MSA style and which advantages or disadvantages they have. Our objective is to create a criteria catalog of when which approach or combination is to be preferred. Moreover, further Choreography Patterns will be presented and evaluated. We aim to define these patterns so that realizing the "Insurance Application" process using the most suitable form of choreography becomes feasible. As already mentioned in subsection V-A, the process only covers a part of the business process logic, so the scope of the elements will be enlarged in future work. Among other things, compensations, more gateways, and different event types are considered.

REFERENCES

- Gesamtverband der Deutschen Versicherungswirtschaft e.V. (General Association o.t. German Insurance Industry), "VAA Final Edition. Das Fachliche Komponentenmodell (VAA Final Edition. The Functional Component Model)," 2001.
- [2] European GDPR, "Complete guide to GDPR compliance," Online. Available: https://gdpr.eu/ [retrieved: 03, 2022].

- [3] Bundesanstalt für Finanzdienstleistungsaufsicht (BaFin) Federal Financial Supervisory (BaFin), "Versicherungsaufsichtliche Anforderungen an die IT (VAIT) (Insurance Supervisory Requirements for IT (VAIT)) vom 03.03.2022," 2022, Online. Available: https://www.bafin.de/SharedDocs/Veroeffentlichungen/DE/Meldung/ 2022/meldung_2022_03_03_Aktualisierung_VAIT.html [retrieved: 03, 2022].
- [4] A. Koschel, A. Hausotter, R. Buchta, A. Grunewald, M. Lange, and P. Niemann, "Towards a Microservice Reference Architecture for Insurance Companies," in SERVICE COMPUTATION 2021, 13th Intl. Conf. on Advanced Service Computing. IARIA, ThinkMind, 2021, pp. 5–9, Online. Available: https://www.thinkmind.org/articles/service\ _computation_2021_1_20_10002.pdf [retrieved: 03, 2022].
- [5] A. Hausotter, A. Koschel, M. Zuch, J. Busch, and J. Seewald, "Components for a SOA with ESB, BPM, and BRM – Decision Framework and architectural Details," *Intl. Journal od Advances in Intelligent Systems*, vol. 9, no. 3 & 4, pp. 287–297, 2016.
- [6] C. Richardson, *Microservices Patterns: With examples in Java*. Shelter Island, New York: Manning Publications, 2018.
- [7] S. Newman, Building microservices: designing fine-grained systems. Sebastopol, California: O'Reilly Media, Inc., 2015.
- [8] OMG, Business Process Model and Notation (BPMN), Version 2.0, Object Management Group Std., Rev. 2.0, January 2011, Online. Available: http://www.omg.org/spec/BPMN/2.0 [retrieved: 03, 2022].
- [9] M. Fowler and J. Lewis, "Microservices a definition of this new architectural term," 2014, Online. Available: https://martinfowler.com/ articles/microservices.html[retrieved: 03, 2022].
- [10] L. Krause, Microservices: Patterns and Applications: Designing finegrained services by applying patterns. Lucas Krause, 2015.
- [11] B. Ruecker, Practical Process Automation Orchestration and Integration in Microservices and Cloud Native Architectures. O'Reilly, 2021.
- [12] B. Ruecker, "The Microservices Workflow Automation Cheat Sheet," Online. Available: https://blog.bernd-ruecker.com/the-microserviceworkflow-automation-cheat-sheet-fc0a80dc25aa [retrieved: 03, 2022].
- [13] C. Chen, "Choreography vs orchestration," Online. Available: https://medium.com/ingeniouslysimple/choreography-vs-orchestrationa6f21cfaccae [retrieved: 03, 2022].
- [14] M. Stadler and U. Gail, Die Kfz-Versicherung Grundlagen und Praxis (The car insurance - basics and practice). Karlsruhe: VVW GmbH, 2015.
- [15] G. B. Chafle, S. Chandra, V. Mann, and M. G. Nanda, "Decentralized orchestration of composite web services," in *Proc. 13th Intl. World Wide Web Conf. on Alternate Track Papers & Posters*. NY, USA: Association for Computing Machinery, 2004, p. 134–143.
- [16] "Workflow and decision automation platform," Nov 2021, Online. Available: https://camunda.com/ [retrieved: 03, 2022].
- [17] J. Ladleif and A. von Weltzien, "chor-js an editor for bpmn choreography diagrams," Online. Available: https://camunda.com/blog/2021/ 01/chor-js-an-editor-for-bpmn-choreography-diagrams/ [retrieved: 03, 2022].

The Need of Security Inside a Microservices Architecture in the Insurance Industry

Arne Koschel, Andreas Hausotter, Robin Buchta Hochschule Hannover University of Applied Sciences & Arts Faculty IV, Department of Computer Science Hannover, Germany Email: {arne.koschel, andreas.hausotter, robin.buchta} @hs-hannover.de

Abstract—Even for the more traditional insurance industry. the Microservices Architecture (MSA) style plays an increasingly important role in provisioning insurance services. However, insurance businesses must operate legacy applications, enterprise software, and service-based applications in parallel for a more extended transition period. The ultimate goal of our ongoing research is to design a microservice reference architecture in cooperation with our industry partners from the insurance domain that provides an approach for the integration of applications from different architecture paradigms. In Germany, individual insurance services are classified as part of the critical infrastructure. Therefore, German insurance companies must comply with the Federal Office for Information Security requirements, which the Federal Supervisory Authority enforces. Additionally, insurance companies must comply with relevant laws, regulations, and standards as part of the business's compliance requirements. Note: Since Germany is seen as relatively 'tough' with respect to privacy and security demands, fullfilling those demands might well be suitable (if not even 'over-achieving') for insurances in other countries as well. The question raises thus, of how insurance services can be secured in an application landscape shaped by the MSA style to comply with the architectural and security requirements depicted above. This article highlights the specific regulations, laws, and standards the insurance industry must comply with. We present initial architectural patterns to address authentication and authorization in an MSA tailored to the requirements of our insurance industry partners.

Keywords—Security; Authorization; Authentication; Insurance Industry; Microservices Architecture.

I. INTRODUCTION

Information Technology (IT)-Security is absolutely a 'must have' for insurance companies, especially for customer data, self-written and 3rd party applications, and their IT infrastructure in general. General regulations, such as the European General Data Protective Regulation (GDPR) [1], are applied to insurance as well as insurance specific laws and rules regarding security and other regulations (cf. [2] and [3]), for example, data protection and secured IT communication infrastructure. This article mainly focuses on securing insurance business applications (cf. [4]). Over time, several technologies from monolithic mainframe applications, functional decomposition-based software, traditional Service-Oriented Architecture (SOA), and 3rd party enterprise software, such as SAP systems, were and are used together in insurance business applications.

Pascal Niemann, Christin Schulze, Christopher Rust, Alexander Grunewald Hochschule Hannover University of Applied Sciences & Arts Faculty IV, Department of Computer Science Hannover, Germany Email: {pascal.niemann, christin.schulze, christopher.rust, alexander.grunewald}@stud.hs-hannover.de

Recently, the MSA style (cf. [5], [6]) and cloud computing joined the field. The ultimate goal of our currently ongoing research [7] is to develop a "*Microservice Reference Architec-ture for Insurance Companies (RaMicsV)*" jointly with partner companies from the insurance domain, which is taking all those typical cornerstones from (overtime grown) insurances into account. Placed within our work on RaMicsV is the question: "how to help secure (insurance) business applications using potentially several logical parts from RaMicsV, mainly including microservices combined with other typical insurance applications technologies"?

Only a few authors (see Section II) look at such technology combinations, and especially they do not take (German) insurance domain specifics into account. Thus, the present article constitutes an initial step in that direction.

In particular, we contribute here our ongoing work and intermediate results regarding:

- An introduction to IT-Security Regulations in Germany for insurance companies, including:
 - A brief explanation of when an institution is considered critical infrastructure and the resulting consequences.
 - Functions and regulations of the Federal Office of Information Security (BSI) and the Federal Financial Supervisory (BaFin) in this context.
- Evaluate existing patterns for achieving protection goals and weigh their pros and cons.
- To take a brief look at service- and edge-level authentication.
- To take a deeper look at service- and edge-level authorization.
- Consider the pattern concerning the requirements of the insurance industry with SOA and an *Enterprise Service Bus (ESB)*.

The remainder of this article is structured as follows: After discussing related work in Section II, we place our current work into our initial logical reference architecture from [7] in Section III. Next, Section IV looks at requirements for German insurance companies, and Section V examines known authorization and authentication patterns and their potential application within our work. Finally, Section VI summarizes the results, draws a conclusion, and looks at future work.

II. RELATED WORK

Our research is based on literature of well-known authors in microservices, especially Chris Richardson (Microservices Pattern) [5]. His book describes fundamental statements for the advantages and disadvantages of the edge-level security pattern and the service-level security pattern.

We adopted our definition of components for authorization and authentication from the *National Institute of Standards and Technology (NIST)* [8] and the patterns described in Section V originate from [9].

Regarding legal regulations and specifications, we use, among others, *the Act on Federal Office for Information Security (BSIG)* [10]. Here the part for critical infrastructures and, correspondingly, *the Regulation for the Determination of Critical Infrastructures according to the BSI Act (BSI-KritisV)* [11] is used to reinforce the relevance of our reference architecture. In addition, this is supplemented with *the insurance regulatory requirements for IT (VAIT)* [2] from the BaFin, as this is the responsible authority of the insurance industry.

In our previous work [7], we presented the logical microservice reference architecture that we created in the German insurance domain with our partners by logical and technical details in the area of logging and monitoring components. So far, components in the area of security have not been considered within this reference architecture, which is now started in the present article.

Additionally, in [12], we dealt with the consistency of microservices, among other things. Here, compliance aspects were described, which arose during the service design using Domain Driven Design. The requirements specific to German insurance companies were briefly mentioned. Based on this, the legal constraints and controlling constitutions are described in more detail.

To the authors' knowledge, this is the first work to address the legal regulations for German insurance companies in the context of a reference architecture for microservices with a focus on patterns for security and, in particular, authentication and authorization. In addition, we address the requirement of this reference architecture for microservices to work together or side by side with an ESB (see III).

III. REFERENCE ARCHITECTURE FOR INSURANCE COMPANIES

This Section will present our logical reference architecture for microservices in the insurance industry (RaMicsV).

RaMicsV defines the setting for the architecture and the design of a microservices-based application for our industry partners. The application's architecture is out of scope, as it heavily depends on the specific functional requirements.

When designing RaMicsV, a wide range of restrictions and requirements given by the insurance company's IT management have to be taken into account. Concerning this contribution, the most relevant are:

- ESB: The ESB as part of the SOA must not be questioned. It is part of a succesfully operated SOA landscape, which seems suitable for our industry partners for several years to come. Thus, from their perspective, the MSA style is only suitable as an additional enhancement and only a partial replacement of parts from their SOA or other self-developed applications.
- Coexistence: Legacy applications, SOA, and microservices-based applications will be operated in parallel for quite a extended transition period (several years to come). This means that RaMicsV has to provide approaches for integrating applications from different architectural paradigms looking at it from a high-level perspective, allowing an 'MSA style best-of-breed' approach at the enterprise architectural level as well.

Figure 1 depicts the building blocks of RaMicsV, which comprises layers, components, interfaces, and communication relationships. Components of the reference architecture are colored yellow; those out of scope are greyed out.

A component may be assigned to one of the following *responsibility areas*:

- **Presentation** includes components for connecting clients and external applications such as SOA services.
- **Business Logic & Data** contains the set of microservices to provide the desired application-specific behavior.
- **Governance** consists of components that contribute to meeting the IT governance requirements of our industrial partners.
- **Integration** contains system components to integrate microservices-based applications into the industrial partner's application landscape.
- **Operations** consist of system components to realize unified monitoring and logging, which encloses all systems of the application landscape.
- **Security** consists of components to provide the goals of information security, i.e., confidentiality, integrity, availability, privacy, authenticity & trustworthiness, non-repudiation, accountability, and audibility.

Components communicate via HTTP—using a RESTful API, or message-based—using a *Message-Oriented Middle-ware (MOM)* or the ESB. The ESB is part of the *integration* responsibility area, which contains a message broker (see Figure 1).

In addition to data transformation and message routing and delivery, an ESB also implements security policies. For example, WS02 ESB supports *Web Services (WS)*-Security and WS-Policy specifications [13]. Beyond that, the WS02 Identity Server can be used to generate an *OAuth Base Security Token* that microservices may employ to authenticate and authorize client applications and API clients. This corresponds to the edge- level authentication & authorization depicted in Section V.

In the next sections, we will look at the *security* responsibility area.

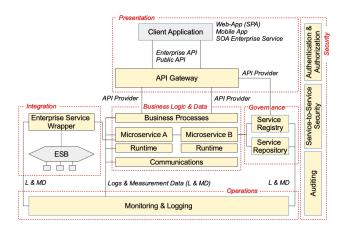


Fig. 1. Building Blocks of the Logical Reference Architecture RaMicsV

IV. REQUIREMENTS FOR GERMAN INSURANCE COMPANIES

Security is a fundamental aspect of any architecture and should never be neglected, mainly when there is a legislative framework where specific regulations exist. In Germany, insurance companies, which are regarded as critical infrastructure, are obligated to comply with the requirements of the BSIG, which the BaFin enforces. This consideration has been determined by the Federal Office for Information Security. Note: In our work we did not look at regulations and legal requirements in other countries, but, as stated above, German regulations are seen as 'somewhat tough' already.

A. Federal Office for Information Security and Critical Infrastructures

The BSI is a federal agency in Germanys responsible for security standards inside federal authoritie ando is a central reporting point for security incidents. Companies that are running critical infrastructures are obligated to report to the BSI. The Council of the European Union defined that a critical infrastructure "... is essential for the maintenance of vital societal functions, health, safety, security, economic or social well-being of people, and the disruption or destruction of which would have a significant impact in a Member State ..." [14]. Therefore, in Germany, an ordinance (BSI-KritisV [11]) from 2016 defines which infrastructures are critical. It could easily have dramatic consequences for the economy, state, and society if an infrastructure from one of the seven mentioned sectors (energy, water, food, information technology and telecommunications, health, finance and insurance, transport, and traffic) were attacked. Under Section 7 (1) no. 1 to 5, examples are given of critical financial and insurance services, which are of corresponding importance. Some examples mentioned are payment transactions or, among other things, insurance services and social security benefits. However, either a system or a part of it must be assigned to column B (System category) of Annex 6 Part 3 and, at

the same time, exceed the corresponding threshold value in column D of the specific metric to be considered critical infrastructure. A general example would be a contract administration system in which the number of life insurance claims per year exceeds 500,000. Therefore, some systems from our partners are considered critical infrastructure and are liable to other requirements.

Because of the BSIG from 2009 [10], under section 8a "Security regarding the information technology of critical infrastructures," institutions with critical infrastructures are obligated to a security standard. They need to provide each two years evidence to the BSI that they took precautionary measures to achieve the protective goals of IT-Security. Specifically mentioned are **availability**, **integrity**, **authenticity**, **and confidentiality**. In addition, precautions are described here as reasonable if the effort required to secure the protection goals is in proportion to the consequences of the failure. Moreover, the BSI has published a document [15] that specifies the requirements imposed by Section 8a (1) BSIG.

Section 8a (2) of the BSIG states that it is possible to establish an industry-specific security standard that meets the requirements. The Federal Office of Civil Protection and Disaster Assistance and the corresponding regulatory authority will determine whether this standard is appropriate. Thus, there has to be a Federal Office that determines whether the company is complying with the requirements.

B. Federal Financial Supervisory Authority

The BaFin is responsible for the supervision of banks and financial and insurance providers. They published VAIT [2] in the year 2018. This publication gives the general conditions and specifications for IT risk and security management. There is a reference to the BSI-KritisV, and it has a entire section dedicated to critical infrastructures. All aspects, from detection over definition to implementation of security measurements, are essential. The goal is to secure the protective objectives of IT-Security, which are named in IV-A, and to minimize all risk factors inside the critical infrastructure. Therefore, German insurance companies must provide evidence through audits, certificates, or examinations every two years to fulfill their obligations. That is why every aspect of security needs to be addressed while or even better before implementing new systems.

C. Further Motivation for the Commitment to Confidentiality

There is a wide range of security aspects that need to be addressed. At this point, we would like to refer to a document published by the BSI entitled "Supervision of critical infrastructures in finance and insurance" [3]. This briefly discusses the legal requirements for critical infrastructures and the introduction of these requirements in 2019. It states that most of the deficiencies and shortcomings did not pose a direct threat to maintaining the operation of the infrastructures concerned. Nevertheless, according to ISO/IEC 27002, eight percent of the deficiencies were attributable to access control. Additionally, in 2021 on the *Open Web Application Security Project (OWASP)* Top Ten 2021, first place is "Broken Access Control," and seventh place is "Identification and Authentication Failures" [16]. Compared to 2017," Broken access control" came up from place 5 [17]. This shows that the importance of authorization and authentication continues to increase. As a result, it is increasingly important to find mechanisms that protect system boundaries with a low potential for error by business logic development teams.

Concerning Sections IV-A and IV-B, the four security properties that are explicitly named are listed below:

- **Confidentiality** includes read access by authorized subjects only.
- **Integrity** describes writing access by authorized subjects only.
- Availability implies access by authorized subjects at any time.
- Authenticity verifies the identity of the sender.

Through conversations with our partners, the focus of this paper will first be on different patterns of the service-level authorization aspect as part of the confidentiality and partly the integrity protection goal. Since authorization can be close to authentication in terms of implementation, it will also be included in the following section concerning the implementation location.

V. AUTHORIZATION AND AUTHENTICATION PATTERNS

In distributed systems, authentication and authorization can be completed at different locations. While there is typically one place where authentication and authorization is performed in monolithic systems, there are various system locations where authentication and authorization might occur in distributed systems. This Section, thus, looks at well-known patterns for authentication and authorization for microservices.

Authentication and authorization have a crucial difference in the choice of location. Scalability is the critical factor in positioning authentication, as there is no business reason to prefer edge-level or service-level. Authentication needs a database to check credentials and calculate any security token; domain knowledge is not necessary [5]. In the case of authorization, on the other hand, it is not only scalability that is important but also how access is controlled. If *role-based access control (RBAC)* is the only requirement, decisions can be made without domain knowledge, e.g., by roles per URL path. In this case, edge-level authorization is usable. When a more explicit authorization is required, an *access control list (ACL)* is called. In this case, Domain information is needed, and service-level authorization is practical.

This Section does not discuss technical authentication and authorization solutions but highlights the authentication and authorization positioning and the resulting properties for the system's performance and development. For both authentication and authorization, two fundamentally different approaches are possible. At the edge-level, the required components are frequently located in an API Gateway, whereas at the servicelevel, the components are located in each service. In the following Section, we first discuss edge-level authentication.

A. Edge-level Authentication

If there is an API Gateway, it may be used for authentication decisions. This is a quick-to-develop but hard-to-scale solution. Using an API Gateway has the following properties [5]:

- Domain logic development teams have very little involvement with authentication.
- API Gateway development teams have to deal with more complexity.
- Only one team is responsible for the authentication. This lowers the risk of security vulnerability.
- Faster development by lower complexity.
- Poor scalability due to a single point of control.
- Risk of too strong coupling of API Gateway and microservices, independent deployment is usually impossible.

B. Service-level Authentication

An alternative to the API Gateway implementation is the authentication at the service-level. This solution is slow and expensive to develop but scales well. The service-level authentication has the following properties [5]:

- Domain logic development teams have to deal with more complexity.
- Higher risk for security vulnerabilities due to multiple development teams.
- Slower development due to higher complexity in any microservice.
- Higher scalability, which stresses one of the most essential properties of an MSA.
- If there is only RBAC and a role, e.g., an admin has his microservice, the user database is small. Authorization errors have a more minor impact because a regular user can not log in.

The difference between authentication at the edge- and service-level should have become clearer now: Both approaches provide the authentication basis for the protection goals of confidentiality and integrity, which are described in Section IV.

In the next Section, edge-level and service-level authorization will be discussed.

C. Edge-level Authorization

With edge-level authorization, all the logic resides in the API Gateway. This brings the following characteristics:

- Easy implementation and maintenance.
- May create problems when scaling.
- Complex systems can be challenging to design.
- Back-end microservices must only be accessible via the API Gateway.

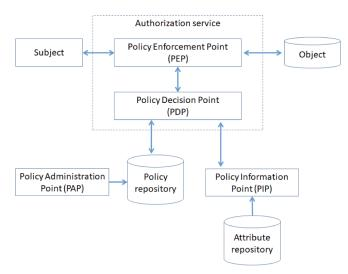


Fig. 2. Fundamental points of ACM [8].

 Risk of too strong coupling of API Gateway and microservices—no independent deployment is possible.

This is a suitable solution for a lightweight MSA with few roles. Next, we will look at service-level authorization, which is increasingly attractive for more complex systems [9].

D. Service-Level Authorization

Like authentication, authorization can also be implemented at the service-level. An additional component is added to each microservice for authorization, authentication, or both. In this context, the following terms are important (Figure 2) [8]:

- *Policy Enforcement Point (PEP)* enforces the authorization decision.
- *Policy Decision Point (PDP)* computes the authorization decision.
- *Policy Administration Point (PAP)* comprises an interface to administrate the policies.
- Policy Information Point (PIP) provides additional information for the PDP to make authorization decisions [8].

As shown in Figure 2, the PEP and PDP together form the authorization.

The subsequent patterns are where PEP and PDP reside in the microservices environment. PAP and PIP are only mentioned for completeness. At first, we consider the general properties change compared to edge-level:

- Responsibility moves from the API development team to the microservices development team.
- Complex microservices environments are possible.
- Implementation and maintenance are more complex because changes affect each microservice.

1) Decentralized pattern: The decentralized pattern is the solution to create a microservice that is wholly controlled by the development team. All software and data components for making authorization decisions reside inside the microservice.

This is optimal for scaling, but it requires a lot of effort to implement and maintain since any change in the authorization process requires changes in each microservice. Another challenge is propagating policy or attribute changes to all microservices. This is a complex pattern in the context of the required ESB (Section III). On the other hand, there are scenarios where this pattern may be suitable, e.g., if there is a microservice with a high number of requests [9].

2) Centralized pattern with single PDP: With the centralized single PDP pattern, the PEP is located within each microservice, and the PDP resides in a different central location. This implies that every request to the microservice will result in a network call to the PDP. Thus, if a very low response time is required, this is not a suitable solution. Also, if high scalability is needed, a single-point-of-decision is associated with limitations.

However, in the case of a central PDP, all microservices are independent of changes within the PDP. Moreover, thus approach could be faster to be implemented in cooperation with a required ESB (Section III), because then, the PEP resides in each microservice, and the PDP is provided by the ESB [9].

3) Centralized pattern with embedded PDP: In the centralized pattern with embedded PDP, the data and attributes are centralized, but the PDP is part of each microservice. Unlike the decentralized pattern (V-D1), the PDP is not part of the code but is embedded using a microservices library. So, the PDP is part of the microservice for quick decisions, but the development team doesn't have a lot of development work.

For interoperation with the required ESB (Section III), this pattern combines the advantages of a decentralized pattern and a quick implementation. The ESB could be used for data and attribute sharing. All other components could make fast decisions through the microservices [9]. Concerning the protection goals described in Section IV, the authorization enforces confidentiality and integrity.

E. Summary

Insurance companies are running large and complex systems with many different services and fine-grained access control. For this reason, edge-level authorization is suitable only in specific scenarios, for example, if RBAC can be used for a given microservice.

The application landscape of our partners of the insurance industry comprises an ESB as part in the reference architecture (Section III). Therefore, each pattern has its use case as we explained above. The decentralized pattern (V-D1) is recommended when performance is the most crucial requirement. The centralized pattern with a single PDP (V-D2) is suitable if performance is less critical and RBAC is needed. The centralized pattern with embedded PDP (V-D3) brings together the advantages of the previously mentioned patterns and is, therefore, from our point of view the most promising one.

VI. CONCLUSION AND FUTURE WORK

The security aspect is indispensable in any realization or evolution of application architecture. Especially in Germany, insurance companies have to fulfill legal requirements according to the BSIG if general framework conditions are met and the resulting status of critical infrastructure is achieved. Every two years, proof must be provided to the BSI that the corresponding security standard is met. The BaFin is responsible for the regulation of this proof. Our partners from the insurance industry, thus, should still be compliant with those requirements if adding a critical (defined based on BSI-KritisV) system part based on RaMicsV.

For better guidance on authorization patterns from a confidentiality perspective, authentication has also been included, as the two security properties are usually close in terms of implementation. Relevant points regarding the implementation at the service-level and edge-level have been included. The paper's main focus was on the different patterns of servicelevel authorization, which were considered and evaluated in the context of our partners within the insurance industry.

Finally, the advantages and disadvantages of the individual patterns were weighed up. The pattern of choice, depends on the requirements for scalability and performance. In the context of (grown) insurance and microservices, implementation at the service-level seems the most appropriate. Furthermore, the centralized pattern with the single or the embedded policy decision point comes in closer selection due to the use of the required ESB within RaMicsV. Thus, an important part of the protection goal confidentiality was addressed. Still, it also took another step closer to answering the initially asked question: "how to help secure (insurance) business applications using potentially several logical parts from RaMicsV, mainly including microservices combined with other typical insurance applications technologies"?

Within this publication, some guidelines for selecting patterns regarding authorization and authentication of critical infrastructure have been started and will be continued within our future work. In addition, our future work also deals with the approach of validity and consistency of embedded policies. To continue to remain oriented towards the protection goals, a prominent topic, service-to-service authentication, will be addressed in more detail in future work as well. Here, the available options for implementing authentication will be considered inside RaMicsV, and the respective advantages and disadvantages will be weighed against each other. Furthermore, relevant and current aspects of the broad subject's availability and integrity will then be evaluated one by one, to address later emerging security aspects of the MSA, such as deployment options and resulting security domains. The exact order is made in consultation with our partners from the insurance industry, depending on current topics or preferences.

Initial prototypes and proof of concepts have been developed and implemented for the reference architecture and were described in previous publications [12] and [7]. While similar work has not yet been done for the security domain from this publication, the effort required to implement parts or all of the reference architecture in a commercial system depends on the existing SOA, specific functional requirements, and the number of critical systems components to be implemented.

References

- The European Parliament and the Council of the European Union, "Regulation (EU) 2016/679 of the European Parliament and of the Council of 27 April 2016 on the protection of natural persons with regard to the processing of personal data and on the free movement of such data, and repealing Directive 95/46/EC (General Data Protection Regulation - GDPR))," [Online]. Available from: https://eur-lex.europa.eu/eli/reg/ 2016/679/oj/eng. [accessed: 2022-04-15].
- Bundesanstalt für Finanzdienstleistungsaufsicht (BaFin) Federal [2] (BaFin), Supervisory "Versicherungsaufsichtliche Financial Anforderungen an die IT (VAIT) (Insurance Supervisorv Requirements for IT (VAIT))," [Online]. Available from: https://www.bafin.de/SharedDocs/Downloads/EN/Rundschreiben/ dl_rs_1810_vait_va_en.pdf?__blob=publicationFile&v=5. [accessed: 2022-04-15].
- [3] Bundesamt für Sicherheit in der Informationstechnik (BSI) Federal Office of Information Security (BSI), "Aufsicht über Kritische Infrastrukturen im Finanz- und Versicherungswesen (Supervision of Critical Infrastructures in the Finance and Insurance Industry)," [Online]. Available from: https://www.bsi.bund.de/SharedDocs/ Downloads/DE/BSI/KRITIS/Nachweispruefungen_im_Finanz-und_ Versicherungswesen.pdf?__blob=publicationFile&v=3. [accessed: 2022-04-15].
- [4] Gesamtverband der Deutschen Versicherungswirtschaft e.V. (General Association o.t. German Insurance Industry)), "VAA Final Edition. Das Fachliche Komponentenmodell (VAA Final Edition. The Functional Component Model)," 2001.
- [5] C. Richardson, *Microservices Patterns: With examples in Java*. Shelter Island, New York: Manning Publications, 2018.
- [6] S. Newman, Building microservices: designing fine-grained systems. Sebastopol, California: O'Reilly Media, Inc., 2015.
- [7] A. Koschel, A. Hausotter, R. Buchta, A. Grunewald, M. Lange, and P. Niemann, "Towards a Microservice Reference Architecture for Insurance Companies," in SERVICE COMPUTATION 2021, 13th Intl. Conf. on Advanced Service Computing, Online, 2021.
- [8] V. C. Hu, D. Ferraiolo, R. Kuhn, A. R. Friedman, A. J. Lang, M. M. Cogdell, A. Schnitzer, K. Sandlin, R. Miller, and K. Scarfone, "Guide to attribute based access control (abac) definition and considerations (draft)," *NIST special publication*, vol. 800, no. 162, pp. 1–54, 2013.
- [9] A. Barabanov and D. Makrushin, "Authentication and authorization in microservice-based systems: survey of architecture patterns," *CoRR*, vol. abs/2009.02114, 2020, [Online]. Available from: https://arxiv.org/abs/ 2009.02114. [accessed: 2022-04-15].
- [10] Bundesamt für Sicherheit in der Informationstechnik (BSI) - Federal Office of Information Security (BSI), "Act on the Federal Office for Information Security (BSI Act -BSIG) - courtesys translation -," [Online]. Available from: https://www.bsi.bund.de/SharedDocs/Downloads/EN/BSI/BSI/BSI_ Act_BSIG.pdf?_blob=publicationFile&v=4. [accessed: 2022-04-15].
- [11] Bundesamt für Sicherheit in der Informationstechnik (BSI) Federal Office of Information Security (BSI), "Verordnung zur Bestimmung Kritischer Infrastrukturen nach dem BSI-Gesetz (BSI-Kritisverordnung BSI-KritisV) (Regulation for the Determination of Critical Infrastructures according to the BSI Act (BSI-Kritisverordnung BSI-KritisV))," [Online]. Available from: https://www.gesetze-im-internet.de/bsi-kritisv/BJNR095800016.html. [accessed: 2022-04-15].
- [12] A. Koschel, A. Hausotter, M. Lange, and S. Gottwald, "Keep it in Sync! Consistency Approaches for Microservices - An Insurance Case Study," in SERVICE COMPUTATION 2020, The Twelfth International Conference on Advanced Service Computing, Nice, France, 2020, [Online]. Available: http://www.thinkmind.org/index.php?view=article&articleid= service_computation_2020_1_20_10016. [accessed: 2022-04-15].
- [13] WSO2, "WS02 Enterprise Service Bus Documentation: Securing APIs," [Online]. Available: https://docs.wso2.com/display/ESB481/Securing+ APIs. [accessed: 2022-04-15].

- [14] The Council of the European Union, "COUNCIL DIRECTIVE 2008/114/EC," [Online]. Available: https://eur-lex.europa.eu/legalcontent/EN/TXT/HTML/?uri=CELEX:32008L0114. [accessed: 2022-04-15].
- [15] Bundesamt für Sicherheit in der Informationstechnik (BSI) Federal Office of Information Security (BSI), "Konkretisierung der Anforderungen an die gemäß § 8a Absatz 1 BSIG umzusetzenden Maßnahmen (Specification of the requirements for the measures to be implemented in accordance with Section 8a (1) BSIG)," [Online]. Available from: https://www.bsi.bund.de/SharedDocs/Downloads/DE/BSI/KRITIS/ Konkretisierung_Anforderungen_Massnahmen_KRITIS.pdf. [accessed: 2022-04-15].
- [16] CWE Content Team, "Weaknesses in OWASP Top Ten (2021)," 2022, [Online]. Available: https://cwe.mitre.org/data/definitions/1344.html. [accessed: 2022-04-15].
- [17] OWASP, "Welcome to the OWASP Top 10 2021," 2022, [Online]. Available: https://owasp.org/Top10/. [accessed: 2022-04-15].